

# Iranian Journal of Accounting, Auditing & Finance

Quarterly

### RESEARCH ARTICLE

# Designing an Earnings Management Improvement Model for Iranian knowledge-based Firms

#### Khadijeh Ghasemi, Hossein Jabbari\*, Meysam Arabzadeh

Department of Accounting, Kashan Branch, Islamic Azad University, Kashan, Iran

#### Hossein Panahian

Department of Management, Kashan Branch, Islamic Azad University, Kashan, Iran

#### How to cite this article:

Ghasemi, K., Jabbari, H., Arabzadeh, M., & Panahian, H. (2022). Designing an Earnings Management Improvement Model for Iranian knowledge-based Firms. Iranian Journal of Accounting, Auditing and Finance, 6(4), 61-79. doi: 10.22067/ijaaf.2022.42175

https://ijaaf.um.ac.ir/article 42175.html

### ARTICLE INFO

#### Abstract

Article History Received: 2022-04-16 Accepted: 2022-08-31 Published online: 2022-10-07 The present study designs an earnings management improvement model appropriate for Iranian knowledge-based firms (KBFs). This study is interpretive in the model exploration phase and positivist in the model testing phase, and in general, this is applied research. The research sample in the qualitative phase comprises the experts in the field of earnings management, including accounting faculty members (8), senior managers of KBFs (7), and members of the Iranian National Tax Administration (INTA) (5); thus, a total number of 20 experts were interviewed to collect the qualitative data. The research questionnaire for collecting the quantitative data was designed according to the exploratory factor analysis (EFA). In the quantitative phase, using the sample size calculator (the G\*Power software) at the alpha level of 0.1 and test power of 0.85, the final research sample comprises 153 participants. The research approach uses mixed methods, and the employed strategy is grounded theory. The constant comparative method in the three stages of open, axial, and selective coding based on the Strauss et al. (1996) method and the MAXQDA software was employed to analyse the data. The path analysis of the explored model was carried out based on the variance-based structural equation modeling (SEM) using SPSS version 24 and Smart PLS 3.0. The study results indicate 53 indicators, including more than 18 components and 7 latent variables.

# **Keywords:**

Designing, Earnings Management, G\*Power Software, Variance-based Structural Equation Modeling

https://doi.org/10.22067/ijaaf.2022.42175





NUMBER OF FIGURES

NUMBER OF TABLES

Homepage: https://ijaaf.um.ac.ir

E-Issn: 2588-6142 P-Issn: 2717-4131 Corresponding Author: Hossein Jabbari Email: hjabbari1399@yahoo.com

Tel: 09123780816

ORCID: 0000-0002-3862-4076

### 1. Introduction

The present era is the knowledge-based economy era (Moisio, 2018). The knowledge-based economy creates, acquires and transmits knowledge to improve economic growth and development. A review of world economic development history indicates that more developed societies have accelerated their national development process by applying and focusing on the knowledge-based economy. In this view, the core of knowledge-based economic activities is the KBFs because KBFs focus on societies with a high and sustainable growth rate (Skrodzka, 2016; Fakhari, Salmani and Daraei, 2013). Increased wealth is increasingly affected by increased knowledge in today's economy. That is, the more the role of knowledge in the economy improves, the more the process of wealth increase will be facilitated (Brödner, 2008).

In this path, the Literature review shows that the performance of the company and the role of its earnings management structure in it have been notified by the previous writers. In this regard, the research shows that earnings management has an important place in the company's development or weakness, especially in knowledge-based areas as Kim, Lee and Park (2022) have demonstrated that earnings management has a vital role in the previous company's performances and after transferring it. Thus, earnings management was essential in improving and developing the considered company. According to this view, with the growth of KBFs, financial reporting has become the focus of the attention of managers, shareholders, stakeholders, regulators, and policymakers (Koolivandet al., 2021). The literature review demonstrates that prior empirical research has focused on financial reporting in the field of earnings management in KBFs (Arifin, 2017; Clarke, 2005; Jorissen, Lybaert and Van de Poe, 2006). It should be noted that the growth or the stagnation of KBFs can affect managers' decisions. In this regard, two trends can be explained in general. First is the time when the economy is in favorable conditions. In this situation, managers are required to present their reports based on stakeholders' expectations. Second, economic growth and development are in crisis and recession. In this situation, managers' failure to report positive results leads to less severe consequences. Thus, research suggests that, in this situation, firms' managers tend to engage in earnings management (Cimini, 2015). In terms of concept, earnings management is considered a valuable channel for transmitting information such as a firm's financial position to investors. In this respect, Jones (1991) and Roychowdhury (2006) introduce earnings management as an essential trait in assessing the economic and financial transparency of a firm (Lin and Shen, 2015). Thus, earnings management reflects statistics employed by managers for presenting information in firms' financial statements (Scott, 2015), while De Meo et al. (2017) examine earnings management in terms of managerial actions and state that managers engage in earnings management by manipulating financial statements through changing accounting methods and information. In a comprehensive definition of accounting, Zamora (2012) states that earnings management should be considered the deliberate manipulation of financial statements to deceive stakeholders about the firm's actual performance. The concept of earnings management refers to presenting unreal revenue figures in firms' financial statements (Garcia Osma, Gomez-Conde and Lopez-Valeiras, 2020). In this regard, the managers, leaders, and societies expect to see the company's financial statements with the general laws and regulations. This clarity will lead to improvement and development. Transparency in financial statements and reports can enable the company to answer stakeholders' questions. Therefore earnings management will be critical from this point of view (Mangala and Dhanda, 2021).

The theoretical review indicates that earnings management incentives are the reasons for managers' controlling information, which increases managers' tendency to engage in earnings management. However, in some situations, depending on firms' micro and macro environmental factors, specific incentives can increase or decrease. Earnings management can be defined as a deliberate intervention

in financial reporting to achieve earnings goals using different accounting methods (Callao, Jarne and Wroblewski, 2021).

The theoretical importance and necessity of paying attention to earnings management lie in its disastrous and negative economic consequences for the firm. Making decisions about income, financial strategies, and investment attraction are significant disadvantages of earnings management (Oktaviani and Mochklas, 2020). As Harris, Karl and Lawrence (2019) state, firms' managers are often interested in obtaining better short-term results. As a result, they move towards enhancing the stock price in the shortest time instead of developing long-term plans for the firm's growth and development. Thus, managers use earnings management to show a false picture of the firm's economic position. Therefore, earnings management is a method in which managers attempt to manipulate the firm's financial statements to maximize earnings in the short term.

The literature review indicates the existence of research gaps in earnings management in the Iranian context. In terms of systematic criticism, a review of the conducted research in this field demonstrates that different studies on earnings management and its effects have been conducted in various organizations. Most of these studies have been generally done using models based on the earnings of accounting methods, the discretionary accruals model (Jones, 1991), the modified jones model (Dechow et al., 1995), combined-competitive model (Bunge, 1976), a significant relationship has been found among these factors. It should be noted that, first, most of these studies have been conducted in organizations other than KBFs and considering the unique characteristics of these firms and their role in the knowledge-based economy, their financial transparency is of great importance; in addition, considering the significance of KBFs in the country, there is a need to research to design a model appropriate for KBFs to improve earnings management. Despite this research gap, no research has investigated this topic in Iran. Second, most earnings management studies are generally limited to models based on accounting methods, and influencing factors such as causal conditions and contextual and intervention factors, which require interpretive (qualitative) and paradigmatic (mixed methods) research, are not considered. Also, identifying strategies and consequences of applying the earnings management improvement model in KBFs is another research gap the present study attempts to fill by exploring the desired earnings management improvement model. Hence, KBFs need a model for improving earnings management as no model is appropriate for these firms' functions, approaches, and environmental factors.

The researcher is interested in this research. Some of the reasons and motivations of the writer are as follows: literature enrichment of the earnings management, considering the role and the place of being under the cultural, political, and economic influences, this paper focuses on theoretical reinforcement. The writer is interested in this research's political and influential role in knowledge-based companies. Knowledge-based companies have a significant role in improving and developing societies' economies; thus, researching knowledge-based companies is popular. In fact, because of the importance of earnings management's fundamental role in financial statements and the place of knowledge-based companies, the researcher's interest in finding a model based on the Iran context model will be highlighted.

Therefore, consistent with the research problem statement and purpose, this research's fundamental question is "what is the earnings management improvement model appropriate for Iranian KBFs?".

# 2. Theoretical Framework

### 2.1. Earnings management

Earnings are one of the main economic categories that reflects all the aspects of enterprises' activities; thus, maximizing earnings and minimizing costs is one of the main goals of every business

entity and KBF (Honcharenko, 2019). The earnings construct indicates the presence or absence of a firm's financial stability. This variable shows the increase in shareholder value and wealth. Firms with a positive earnings situation in financial reports can attract shareholders and investors (Tabassum, Kaleem and Nazir, 2015). Managers use earnings management to show unreal results about the achievement of the firm's goals and report information that is different from the reality of the current situation by using accounting distortions caused by accounting methods (Rezaei Lashkjany and Samadi Largani, 2017). The concept of earnings management as an essential structure was always emphasized. In recent years, many researchers from all over the world have considered this variable. This shows the importance of earnings management in accounting and financial reporting and its role in companies' improvement and development (Lin and Wu, 2022, Zalata et al., 2022; Osma, Gomez-Conde and Lopez-Valeiras, 2022).

Earnings management doesn't show the actual financial statements; it shows the non-usage of accurate data in the financial prediction of the company in a long-term process and the company's future. The companies with more minor earnings management discomforts have more predicting ability toward the future changes in the financial sector. In general, the quality of financial reporting has an essential role in a company's decisions. In this regard, earnings and management directly relate to financial reporting (Mangala and Singla, 2021). As explained, earnings management has an essential role in misguiding the stockholders. Earnings management affects the accounting of financial statements by unreal and unclear information for the reported contracts. It deviates from the results and makes the info untrue (Kong, 2022). In another definition, earnings management can be studied from the attitude perspective. In this regard, earnings management is defined as a purposeful structure in financial reporting for achieving personal earnings. But these concepts are along with some ideas like behaviors, judgments, and personal and human decisions. Thus earnings management shows the behavior issues in the financial reporting. (Viana, Lourenco and Black, 2021).

Earnings management occurs when managers attempt to mislead stakeholders about the firm's current position by changing financial reports. Although prior literature suggests several incentives for managers to engage in earnings management, codes such as liabilities, debts, reward plans, stakeholders' expectations, and capital attraction can be considered the most important reasons for using earnings management. Therefore, in a definition, earnings management refers to managerial decision-making that leads to consequences such as non-reporting of the firm's earnings in the short term and maximizing firm value unrealistically (Alzoubi, 2016). According to Tabassum, Kaleem and Nazir (2015), managers use different forms of earnings management, which can be legal or illegal. There are two types of earnings management: real earnings management and accrual-based earnings management. Accrual-based earnings management focuses on changing accounting methods, while real earnings management means accelerating earnings by changing business activities. The literature on earnings management shows a variety of theories and models which are generally focused on the measurement and accounting formulas of earnings management. Models such as positive accounting theory (Watts and Zimmerman, 1990), agency theory (Jensen and Meckling, 1976), and income smoothing theory (Gordon, 1964) are the most important examples. Earnings management is management's intervention to report unreal information to stakeholders, which is done by changing financial statement procedures (Octaviani and Kartikaningdyah, 2019).

# 2.2. Earnings management in KBFs

In today's situation, the companies focus on the non-tangible assets and the fundamental knowledge for the lack of ability to predict environmental changes based on the profound technological, social, and economic changes in society. Therefore, moving toward improving and developing knowledge-based companies is considered the need of societies. Knowledge-based companies are learning

companies; these companies create, trade, and develop knowledge to produce various products. Although managing knowledge-based companies have multiple variables, the authorities and leaders have submitted them recently and policymakers (Hosseini et al., 2022).

As KBFsplay a considerable role in the economy, they need financial transparency, the determination of earnings and loss, and positive or negative business value. Managers attempt to indicate that their income matches the industry position to avoid being eliminated from the competitive environment. Thus, in KBFs, managers use earnings management to help the firm's performance by indicating a favorable position even if it is not real. Jiao, Mertens and Roosenboom (2007) find that the effect of earnings management in KBFs can be known in the direct relationship between earnings management and firm performance because earnings management is a method that can play a role in capital attraction and stock returns. Earnings management is a tool for changing the quality of real information, which improves the firm's attractiveness in an unreal way (An, Li and Yu, 2016). The importance of earnings management, especially in KBFs, is that shareholder wealth is affected by the association between earnings and stock returns and the relationship between earnings management and firm value. In prior research, earnings management has been used to measure information quality, but in the present study, earnings management is considered a model appropriate for KBFs. As (Jensen and Murphy, 1990) suggest, increasing a firm's power and prestige is one of the significant incentives for managers to change financial statements. Also, firms with great credibility are in a favorable competitive condition. Managers of KBFs attempt to raise more capital by using earnings management; thus, from theoretical necessity, earnings management can play an essential role in KBFs.

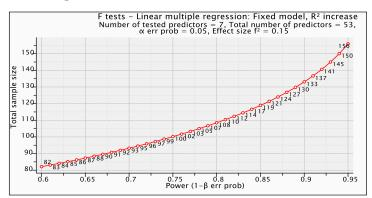
### 2.3. KBS in Iran

The emphasis of the modern economy is on intangible assets such as information and knowledge, which have become the main competitive advantage of firms. This is because the economy has become information- and knowledge-based. Thus, firms that base their activities on knowledge will have more wealth (Vrdoljak Raguž, BorovacZekan and Peronja, 2017). In this respect, KBFs can be considered the creators of a knowledge-based economy. In fact, without KBFs, it is not possible to reach a knowledge-based economy. Although the knowledge-based economy is a modern economy for facilitating the creation and distribution of wealth, its primary tool is the growth of KBFs (Allahyary and Abbasi, 2012). Focusing on knowledge-based activities in Iran is one of the country's critical economic factors emphasized in resistance economy policies. It can help improve production and employment in the country and is achievable through developing KBFs. A review of the KBFs in Iran shows that, in recent years, with the increase in economic pressures and income limitations, KBFs in Iran have grown. According to the innovation and prosperity fund report, currently, there are more than 2219 KBFs, of which nearly 1348 firms are in their infancy. Also, 725 firms produce goods and services, and 146 industrial firms have knowledge-based activities. However, 280 KBFs producing knowledge-based goods and services have an essential role in the country's economy and resistance economy as a macro-strategy of the national economy under the condition of international sanctions and the current economic crisis. Moreover, recent reviews indicate the increasing focus on the knowledge-based economy in Iran in recent years. According to the vice-presidency of information and technology assessments in 2020, Iran had 5700 new economic firms. However, the statistical data show the failure of a considerable percentage of KBFs in Iran. The failure of 11 percent of KBFsin their early years and 80 percent of KBFs with more than a 5-year lifespan has highlighted the necessity of paying attention to KBFs more than before (Mohammadkazemi, Talebi and Davari, 2021).

# 3. Research Methodology

The present study is paradigmatic research because, according to philosophical presumptions, it emphasizes identifying and testing the earnings management model based on environmental, cultural, political, social, and economic conditions. Regarding reasoning and approach, this research is interpretive in the model exploration stage and positivist in the model testing stage. Thus, the research approach is mixed. The applied strategy of the research is grounded theory because the research purpose is to theorize and explore a model for improving earnings management in KBFs in Iran based on environmental conditions. Thus, the present study is conducted in two phases. The first phase, the model exploration, has been done based on Strauss et al. (1996) method. Accordingly, the research categories were identified after collecting qualitative data (themes derived from the literature + indepth interviews) in the three stages of open, axial, and selective coding. The research sample, in the qualitative phase, comprises experts in the field of earnings management, including accounting faculty members (8 experts), the senior managers of KBFs (7 experts), and the members of the Iranian National Tax Administration (INTA) (5 experts), in total, 20 experts were interviewed for collecting the qualitative data. To test the validity of the research model in the qualitative phase, according to Creswell (2007), in the first step, with the method of matching participants' views, after coding by the researcher, the participants undertook the coding process of the open, axial. Selective coding and their opinions were collected and considered in the corrective coding. In the second step, with the method of peer review, after the process of coding, the collected qualitative data were given to five experts, and they were asked to do the coding. The results showed that more than 90 percent of the codes were close. Thus, it can be stated that the data and the coding are acceptable in terms of validity. In the third step of validity, the participatory nature of the research was tested. In this step, to further ensure the validity of the coding, the participants' views were simultaneously used in the coding. In the quantitative phase and the research model testing, the statistical population of research consists of the managers of KBFs and the available sample comprises Tehran's KBFs. The target population consists of the managers of KBFs. To calculate the research sample size in the quantitative phase, the G\*Power software was used. Based on Cohen's suggestions, the lower the Alpha error level, the more generalizability of the sample results in a larger sample; in other words, the researcher is less likely to commit a Type I error. Moreover, the higher the power of the test, the lower the probability of a Type II error (Cohen, 1998).

# 3.1. Research findings



**Figure 1.** The software output for determining the size of the research sample

According to the software output in Figure (1), at the error level of 0.15 and the test power of 0.95, 7latent variables, and 53 observable variables, the statistical research sample has been estimated 153. The research questionnaire for qualitative data was developed based on the exploratory factor analysis. Table 1 presents the results of the exploratory factor analysis.

Variable	KMO	Bartlett	Test result
Managers' individual factors	0.987	0.000	Confirmed
Management support system	0.852	0.021	Confirmed
Intra-organizational strategies	0.751	0.011	Confirmed
Information system	0.796	0.000	Confirmed
Environmental factors	0.840	0.000	Confirmed
Financial support system	0.898	0.035	Confirmed
Firm growth and development	0.931	0.000	Confirmed

**Table 1.**The exploratory factor analysis of the model

The results presented in Table (1) (the exploratory factor analysis) show that the coefficients of all the variables are greater than 0.7; thus, each variable's exploratory indicators are homogeneous. Moreover, the significance coefficient of the Bartlett test is less than 0.5; therefore, the sampling adequacy for the exploratory factor analysis is also confirmed. Before collecting the final sample, the content validity of the explored questionnaire was quantitatively calculated and confirmed using the content validity ratio (CVR) and the Content Validity Index (CVI). Furthermore, in this section, a pre-test was used with a sample of 30, and the model's reliability based on Cronbach's Alpha test was also confirmed. Moreover, after collecting the final sample, the construct validity (convergent and discriminant) and the research model's reliability using reliability tests (Cronbach's alpha, shared reliability, and composite reliability) were tested and confirmed. The path analysis of the research model relationships was carried out using the variance-based structural equation modeling (SEM) method because the model was newly created (Hair, 2011).

# 3.2. Data analysis

#### 3.2.1. Qualitative analysis

Based on the followed logic of the research, the qualitative analysis of the study has been done in the first section. This section first describes the participants' characteristics (including gender, education level, and major) in the qualitative section (experts). The results show that the research's qualitative section (experts) comprises 14 men and 6 women. Regarding the education level of experts, 15 experts have a doctoral degree and 5 have a master's degree. Also, in terms of major, 9 experts studied financial accounting, and 7 experts studied cost accounting.

### 3.2.2. Open and axial coding

Strauss et al. (1996) define open coding in qualitative research as part of latent content analysis that labels and categorizes the data through reviewing and analyzing them. In other words, in open coding, the concepts within interviews and documents are categorized based on how they are related. Thus, in this stage, the researcher concludes that the acquired information in the qualitative data (interview+documents) is categorized based on conceptual relation. In open coding analysis, we face two different methods. In this research, we used both methods, namely detailed analysis and key

concepts analysis. In this regard, Holton (2010) states that open coding is an analytical process through which the researcher identifies the research's concepts, components, and variables. The researcher bases the categories on all the collected data, such as interviews, observations, and events or notes (Criswell, 2005).

Table 2. The process of open and axial coding

Code number	Code number Open codes			
1	Managers' value beliefs	loadings 0.817		
2	Personality	0.801		
3	Ethical behaviors	0.844		
4	Managers' tendency to show themselves as expert managers	0.823		
5	Risk taking	0.848		
6	Overstatement of firm size	0.860		
7	The careful compliance with organizational policies	0.768		
8	Fulfillingtasks without considering the personal interests	0.749		
9	Using specialized scientific techniques in reporting	0.880		
10	Informing shareholders	0.884		
11	Reward plan	0.845		
12	Increasing internal control	0.868		
13	Making courageous decisions	0.844		
14	Manager's responsibility	0.792		
15	Management's long-term tenure	0.710		
16	Shareholders' support of management	0.883		
17	Choosing management based on their competence	0.855		
18	Implementing rules and regulations	0.804		
19	Increasing monitoring costs	0/807		
20	Increasing managers' accountability to shareholders	0.777		
21	The board monitoring	0.634		
22	Whistle-blowing	0.699		
23	Tendency to share information with stakeholders	0.809		
24	Commitment to honest reporting	0.735		
25	Tendency to preserve professional values	0.840		
26	Prioritizing financial health in reporting	0.921		
27	Paying attention to the firm's goals in financial statements and reporting	0.715		
28	Using financial information and data and reporting	0.794		
29	The necessity of reporting earnings	0.919		
30	Disclosing additional information if necessary	0.888		
31	Managers'continues reporting	0.817		
32	Exchanging new information	0.913		
33	Complete and comprehensive information content	0.903		
34	High-quality reporting by managers	0.838		
35	Collecting data constantly	0.860		
36	Political-legal factors	0.778		
37	Initial demand	0.807		
38	Competitive conditions	0.769		
39	Resource supply	0.619		
40	Economic perspective	0.661		
41	Tax reduction	0.653		
42	The reduction in the current value of tax debts	0.824		
43	Maintaining a fixed dividend policy	0.809		
44	The reduction in the cost of capital	0.693		
45	The increase in current assets	0.821		
46	Increase in return	0.823		
47	Increasing market share	0.813		

48	Increase in investment	0.804
49	Transparency in reporting	0.845
50	Measurability of financial goals	0.871
51	earnings variability	0.880
52	Sales increase	0.832
53	Earnings increase	0.791

Based on Table (2), after identifying 53 open codes, the researchers undertook the axial coding and identified categories according to the grounded theory process. In the next step, the researchers identified selective codes and developed theories.

# 3.3. Axial and selective coding

According to the coding process of the grounded theory, after determining the indicators in the open coding stage, we systematically related subcategories to categories based on axial coding. In this stage, Jensen and Murphy (1990) state that the main categories that are more abstract are developed to create increasing knowledge about the relationships. Table (3) presents the explored open and axial codes.

**Table 3.**The process of axial and selective coding

Axial codes	Selective codes	
Managers' ethical perceptions		
Managers' inner factors	Managers' individual factors	
Professional identity		
Shareholder participation		
Managerial power	Management support system	
Management stability		
Organizational monitoring and controlling system		
Culture	Intra-organizational strategies	
Decision-making system		
Information quality		
Information Sharing	Information system	
Information enrichment		
Political-legal factors		
Initial demand		
Competitive conditions	Environmental factors	
Resource supply		
Economic perspective		
Financial information	Financial support system	
Working capital	1 manetai support system	
Firm development		
Firm financial transparency	Firm growth and development	
Firm business value		

As indicated in Table (3), the coding process of grounded theory, the process of open, axial, and selective coding finally identified seven principal selective codes, including managers' individual factors, management support system, intra-organizational strategies, information system, environmental factors, financial support system, firm growth and development were identified.

# 3.4. The paradigmatic model of the research

After determining the categories of the paradigmatic model, in this stage, we organized, presented, and developed research theories based on the model exploration of Strauss et al. (1996). Figure (2) indicates the conceptual model of the research organized theories.

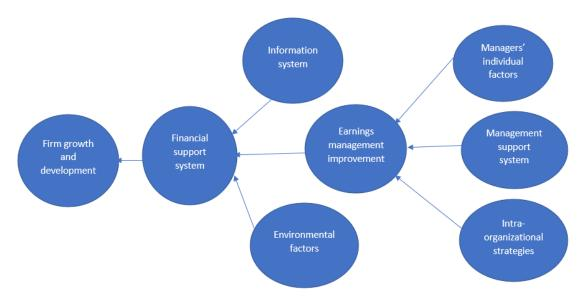


Figure 2. The explored conceptual model

Figure (2) shows the existing relationships in the research model. It can be stated that earnings management can be improved by paying attention to the factors of the research model.

# 3.5. Quantitative analysis

After exploring the research indicators, components, variables, and theories, we attempted to test the research model in the quantitative phase according to the mixed methods approach. In the next step, according to Hair (2011), to test and perform the path analysis of the relationships in the research model, the newly created models must be tested with a variance-based method. Thus, this section used the variance-based partial least squares structural equation modeling (PLS-SEM) method to determine the model's relationships.

#### 3.6. Research measurement model

The PLS-SEM method provides the possibility to review the reflective measurement model statistically. According to the PLS algorithm, reflective measurement models are estimated based on the level of the correlation and the validity of indicators and observable measures. The confirmatory factor analysis shows the homogeneity of the indicators of every latent variable in the measurement model. Figure (3) indicates the implementation of the standard research model. This model makes it possible to test the factor loadings of variable measures, constructal idityindices (convergent validity + discriminant validity), and the reliability of the research model (composite reliability+ shared reliability+ Cronbach's alpha) (Balochi et al., 2017).

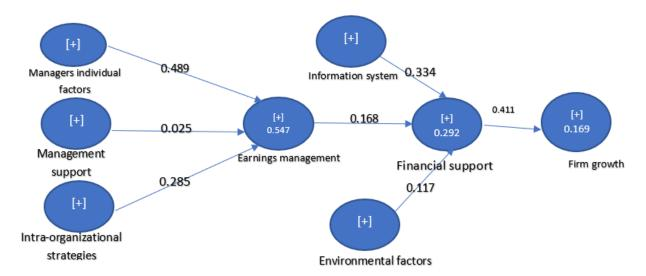


Figure 3. The standard model

In the next step, after implementing the standard model, the reliability and construct validity of the research were tested. Table (4) presents the research standard model and reliability.

latent research variables	Cronbach alpha	Spearman reliability	Composite reliability(CR)	Sharedreliability (AVE)
intra-organizational strategies	0.831	0.835	0.899	0.747
financial support	0.831	0.850	0.898	0.746
management support	0.771	0.778	0.867	0.686
firm growth	0.786	0.828	0.856	0.600
managers' individual factors	0.782	0.791	0.873	0.696
environmental factors	0.833	0.836	0.923	0.857
earnings management	0.776	0.790	0.868	0.687
information system	0.759	0.791	0.859	0.671

Table 4. The standard model and reliability

As shown in Table (4), the coefficients of Cronbach'salphafor all the research variables are greater than 0.7. As a result, the reliability of variables is confirmed by this test. Also, the coefficients of the CR of all variables are greater than 0.7; thus, the composite reliability of the model is confirmed. And the values of AVE are greater than 0.5; thus, the shared reliability of the model is confirmed. Furthermore, as presented in Table (4), according to Hair et al. (2014 a,b), AVE $\geq$  0.5 and CR  $\geq$  0.7 and CR > AVE; thus, the convergent validity of the model is confirmed. In the next step, to address bias and correlation between the research indicators (discriminant validity), we used the *Fornell-Larcker* criterion, Table (5). The multitrait-multimethod (MTMM) matrix, Table (6), is the most critical test of *discriminant* validity; also, a comparison of composite reliability and the average variance extracted (AVE) were used to test convergent validity (Baluchi et al., 2017).

**Table 5.** The Fornell-Larckercriterion

The Fornell- Larcker Criterion	Intra- organizational strategies	Financial support	Manageme nt support	Firm growth	Managers'in dividual factors	Environmental factors	Earnings management	Information system
Intra- organizational strategies	0.864							
Financial support	0.619	0.864						
Management support	0.678	0.522	0.828					
Firm growth	0.604	0.411	0.635	0.775				
Managers'indivi dual factors	0.691	0.534	0.982	0.643	0.834			
Environmental factors	0.566	0.408	0.597	0.542	0.603	0.926		
Earnings management	0.640	0.445	0.698	0.552	0.710	0.595	0.829	
Information system	0.615	0.505	0.698	0.584	0.714	0.571	0.620	0.819

According to Henseler, Ringle and Sinkovics (2009), the AVE of each variable should be greater than the squared correlations with all other variables. The software's output in Table (5) indicates that this test confirms the discriminant validity.

**Table 6.**The MTMM matrix

Heterotrait- Monotrait Ratio (HTMT)	Intra- organizational strategies	Financial support	Management support	Firm growth	Managers' individual factors	Environmental factors	Earnings management	Information system
Intra-organizational strategies	1							
Financial support	0.737							
Management support	0.844	0.644						
Firm growth	0.733	0.462	0.778					
Managers'individual factors	0.853	0.655	0.962	0.785				
Environmental factors	0.676	0.485	0.743	0.645	0.745			
Earnings management	0.780	0.532	0.883	0.653	0.892	0.733		
Information system	0.765	0.613	0.899	0.724	0.913	0.726	0.795	1

Also, Henseler, Ringle and Sarstedt (2015) developed the Fornell-Larckercriterion2015 and constructed a more reliable and complete index for testing the discriminant validity. Therefore, we used the MTMM matrix to ensure the absence of critical correlations among the indicators of constructs in the model.

As indicated in Table (6), all the two by two coefficients between variables are smaller than 1, no two variables have critical convergence, and the discriminant validity is confirmed.

#### 3.7. Structural model

According to the structural equation modeling (SEM) algorithm, after testing the measurement model, the research hypotheses were tested based on path analysis in the significance state (Baluchi et al., 2017). Figure (4), the model in the significance state, indicates the hypotheses analysis and the explored theories of the research.

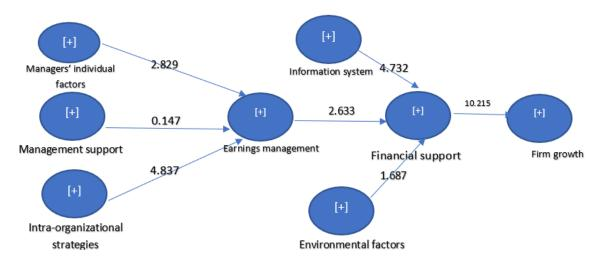


Figure 4. The research model in the significance state

Figure (4), the structural model, shows that the significant coefficients of managerial support and environmental factors are in the range (-1.96 and 1.96); thus, they are rejected. And the rest of the explored theories are outside the range (-1.96 and 1.96); thus, they are confirmed.

### 3.8. Fitness of the research model

Following Hair et al.(2012), we used the measurement model quality test to assess the fitness of the measurement model. This test replaces the goodness-of-fit (GoF) indices in covariance-oriented software, and the test results are presented in Table (7).

Variables	The coefficients of model quality	Assessment
Intra-organizational strategies	0.454	strong
Financial support	0.455	strong
Management support	0.362	strong
Firm growth	0.344	Nearly strong
Managers' individual factors	0.378	strong
Environmental factors	0.447	strong
Earnings management	0.361	strong
Information system	0.342	Nearly strong

**Table 7.**The measurement model quality

According to the results of the software output presented in Table (7), the coefficients of all the latent variables of the research are greater than or close to 0.35. Based on Cohen (1998), it can be argued that the research model is at a strong level.

### 4. Discussion and Conclusion

This study began with the critical question of the earnings management model appropriate for Iranian KBFs. Considerable results were obtained in this study. It should be noted that the prior research generally investigated earnings management, focusing on the pathology aspects and the measurement of accounting methods. At the same time, this study aims to improve earnings management in KBFs. To this end, 53 indicators were identified, including more than 18 components and 7 latent variables. According to the grounded theory strategy, the explored causal conditions include managers' individual factors with three sub-components of managers' ethical perceptions, inner factors, and professional identity. Also, management support with three sub-components of shareholder participation, management power, and management stability affects the improvement of earnings management. Moreover, intra-organizational strategies with three sub-components of the organizational monitoring and controlling system, culture, and decision-making system also influence factors. The structural equation modeling (SEM) results also indicate that managers' individual factors with a significance coefficient of 4.732 and intra-organizational strategies with a coefficient of 4.837 are outside the range (1.96 and -1.96). Thus, it is also confirmed in terms of positivism. But management support with the coefficient of 0.147 is in the range (-1.96 and 1.96); thus, this theory is rejected. In this section, it can be argued that if managers of KBFsshapedesired ethical perceptions and implemented good intra-organizational, earnings management in these firms would probably be improved. The identified contextual factors include information systems with three sub-components: information quality, information sharing, and information enrichment. The path analysis also shows that the significance coefficient of the information system equals 4.437. Because this coefficient is outside the range (-1.96 and 1.96) thus, the contextual role of the information system in improving earnings management can be confirmed. Therefore, the managers of KBFs can improve earnings management by enhancing information quality, sharing, and enrichment. Based on the obtained results from the identification of intervening factors, environmental factors comprise 5 indicators of political-legal factors, initial demand, competitive conditions, resource supply, and economic perspective. However, the analysis of the quantitative results indicates that environmental factors have a coefficient of 1.687, which is in the range (-1.96 and 1.96); thus, the role of the explored environmental factors is rejected. Furthermore, the financial support system with two subcomponents of financial information and working capital plays a strategic role in the research model. The results obtained using the SEMtechniquealso confirm the strategic role of the financial support system because this variable with the coefficient of 2.633 is outside the range (-1.96 and 1.96); thus, it can be stated that its strategic role is accepted. And finally, firm growth with three sub-components of firm development, firm financial transparency, and firm value is the consequence of the explored model. Also, the significance coefficient of this variable equals 10.210, which is outside the range (-1.96 and 1.96); thus, the consequent role of the firm growth is confirmed. Hence, if the managers of KBFs develop their plans based on the research model, it will probably lead to improved firm growth.

# 4.1. Research implications

Based on the obtained results, some suggestions are proposed in this section. About influencing factors, as was mentioned in the discussion and results section, the influencing roles of managers'

individual factors and intra-organizational strategies were confirmed. Thus, it is suggested that managers' value beliefs, personalities, and ethical behaviors be considered to enhance the individual factors of managers. We suggest paying attention to values such as integrity, personal growth, and responsibility of the managers of KBFs to enhance the value beliefs of managers because these values weaken, motivate, and inspire people to succeed. Furthermore, we suggest that three sections, namely the expectations, personality structure, and managers' attitudes toward earnings management, be considered. To this end, psychological skills training can be beneficial. For ethical behaviors, we suggest that the internal oversight of managers also be improved in addition to organisational oversight. Regarding professional identity, we recommend that managers strictly follow organizational policies, fulfil their responsibilities without considering personal interests, and apply specialized scientific techniques in reporting. Thus, through informing, increasing knowledge, and supporting risk-taking, managers should be assured that there is no need to use earning management because if managers pay attention to these factors, they will be less motivated to engage in earnings management. Therefore, we can hope for an improvement in earnings management. Moreover, the results show that intra-organizational strategies are also influencing factors. In this regard, we suggest increasing monitoring costs, enhancing managerial accountability to shareholders, improving board monitoring, and encouraging whistle-blowing to enhance the organizational monitoring and controlling system as one of the dimensions of organizational strategies. Moreover, by increasing information sharing with stakeholders, honesty in reporting, and cherishing professional values, we can foster desirable corporate culture, a component of organizational strategy, in line with improving earnings management. Furthermore, the decision-making strategy can also be improved by prioritizing financial health in reporting, paying attention to the firm's goals in financial statements, and using financial information and reporting. The results confirmed the role of the information system as the contextual factor in earnings management improvement. Therefore, it is suggested that indicators such as the necessity of managers' periodic earnings reports to stakeholders, disclosing additional information by managers, if necessary, managers' continuous reporting, exchanging new information, complete and comprehensive information content, managers' high-quality reporting, continuous data collection be considered so that we can witness a change in firms' information system. Because the improvement in contextual factors helps earnings management as the central theme and desired strategies and beneficial consequences. In the present study, we identified two strategies: financial information improvement and working capital improvement. In this regard, strategies such as tax reduction, reduction in the current value of tax debts, a fixed dividend policy, reduction in the cost of capital, and increased current assets are introduced to improve earnings management. Thus, earnings management will probably improve if managers put these strategies on their schedules. According to the results, firm growth is identified as the consequence of the earnings management improvement model. Therefore, increasing returns, market share, investment, reporting transparency, measurability of goals, earnings variability, sales, and earnings can lead to firm growth resulting from earnings management improvement. Thus, if managers take action to enhance these factors, the consequent firm growth will be achieved.

# 4.2. Research limitations and further directions of the study

The basis of every research is the information by which the research hypotheses are tested. Thus, the higher the quality of research data, the more acceptable results are obtained and the higher the validity of the research. All research has limitations that cause problems in achieving desired results, and the present study is no exception. The present study is subject to some limitations, which are as follows. First, in exploratory research, due to coding and identifying indicators and components by

the researcher and the researcher's involvement in the research, the obtained results are likely to be affected by the researcher's personal opinion. Second, the different interpretations of experts in the qualitative phase and participants' different interpretations of questionnaire items in the quantitative phase can be a research limitations. Third, some variables that can affect the results were not controlled.

In the present study, the exploration section confirmed environmental factors and managerial support influencing earnings management. Still, in the model testing section, these factors were rejected based on the obtained results from the SEM method. Thus, we have two suggestions for future research. First, future research should conduct deeper interviews and code indicators to the point of theoretical saturation because this factor has probably created limitations in this research. Second, future research is needed to examine the effect of management support on earnings management based on the indicators of this study in another statistical population to confirm the obtained results further.

# References

- 1. Allahyary, F. N. and Abbasi, R. (2012). Suitable Organizational Structure for Knowledge-Based Companies. *Suitable Organizational Structure For Knowledge-Based Companies*, 8(29), pp. 47-54. (In Persian)
- 2. Alzoubi, E. S. S. (2016). Ownership structure and earnings management: evidence from Jordan. *International Journal of Accounting & Information Management*. 24(2), pp. 135-161. https://doi.org/10.1108/IJAIM-06-2015-0031
- 3. An, Z., Li, D. and Yu, J. (2016). Earnings management, capital structure, and the role of institutional environments. *Journal of Banking & Finance*, 68(10), pp. 131-152.https://doi.org/10.1016/j.jbankfin.2016.02.007
- 4. Arifin, J. (2017). Corporate Governance and Intellectual Capital on Firm Value of Banking Sector Companies Listed on the Indonesia Stock Exchange in Period 2008-2012. *Wacana Journal of Social and Humanity Studies*, 20(1), pp. 36-47.http://dx.doi.org/10.21776/ub.wacana.2017.020.01.5
- 5. Brödner, P. (2008). Sustainability in knowledge-based companies. Creating sustainable work systems. Routledge, London. pp. 79-95.
- 6. Bunge, M. (1976). A model for processes combining competition with cooperation, *Applied Mathematical Modeling*, 1(1), pp. 21-23
- 7. Callao, S., Jarne, J. I. and Wroblewski, D. (2021). A systematic approach to the motivations for earnings management: A literature review. *International Journal of Emerging Trends in Social Sciences*, 10(1), pp. 1-20.
- 8. Cimini, R. (2015). How has the financial crisis affected earnings management? A European study, *Applied Economics*, 47(3), pp. 302-317.
- 9. Clarke, T. (2005). Accounting for Enron: shareholder value and stakeholder interests. *Corporate Governance: An International Review*, 13(5), pp. 598-612. https://doi.org/10.1111/j.1467-8683.2005.00454.x.
- 10. Cohen, J. (1998). Statistical Power Analysis for the Behavioral Sciences, 2nd Edition, Lawrence Erlbaum Associates, Hillsdale.
- 11. Creswell, J. W. (2007), .Qualitative inquiry and research design: Choosing among five approaches, (2nd ed.). Sage Publications, Inc.
- 12. Dechow, P. M., Sloan, R. G., Sweeney, A. P. (1995). Detecting Earnings Management, *The Accounting Review*, 70 (2), pp. 193-225.

13. Di Meo, F., GarcíaLara, J. M., Surroc, J. A. (2017). Managerial entrenchment and earnings management, *Journal of Accounting and Public Policy*, 36 (5), pp. 399-414.

- 14. Fakhari, H., Salmani, D. and Daraei, R. (2013). The Impact of economic sanctions on the knowledge-based companies in Iran. *Journal of science and technology policy*, 5(3). pp. 1-16 (In Persian).
- 15. GarciaOsma, B., Gomez-Conde, J. and Lopez-Valeiras, E. (2020). Management Accounting and Control Systems and Earnings Management: Effects on Future Firm Performance. *SSRN Electronic Journal*, Working paper, Getafe, Spain. http://dx.doi.org/10.2139/ssrn.3449178
- 16. Gordon, M. M. (1964). Assimilation in American Life: The Role of Race, Religion, and National Origins. Oxford: Oxford University Press on Demand.
- 17. Hair, J. F., Hult, G. T. M., Ringle, C. M. and Sarstedt, M. (2014a). A Primer on Partial Least Squares Structural Equation Modeling(PLS-SEM), SagePublications, Inc, Thousand Oaks, California
- 18. Hair, J. F., Sarstedt, M., Hopkins, L., Kuppelwieser, V. G. (2014b). Partial least squares structural equation modeling (PLS-SEM): An emerging tool in business research. *European Business Review*, 26(2), 106-121. https://doi.org/10.1108/EBR-10-2013-0128
- 19. Hair, J. F., Sarstedt, M., Pieper, T. M. and Ringle, C. M. (2012). The use of partial least squares structural equation modeling in strategic management research: a review of past practices and recommendations for future applications. *Long range planning*, 45(5-6), pp. 320-340.https://doi.org/10.1016/j.lrp.2012.09.008
- 20. Hair, J. F. (2011). Multivariate data analysis: An overview. International encyclopedia of statistical science, 904-907.
- 21. Harris, O., Karl, J. B. and Lawrence, E. (2019). CEO compensation and earnings management: Does gender really matter?. *Journal of Business Research*, 98(14), pp. 1-14. https://doi.org/10.1016/j.jbusres.2019.01.013
- 22. Henseler, J., Ringle, C. M. and Sarstedt, M. (2015). A new criterion for assessing discriminant validity in variance-based structural equation modeling. *Journal of the academy of marketing science*, 43(1), pp. 115-135.https://doi.org/10.1007/s11747-014-0403-8
- 23. Henseler, J., Ringle, C.M. and Sinkovics, R.R. (2009). The use of partial least squares path modeling in international marketing, *New Challenges to International Marketing (Advances in International Marketing)*, 20(Emerald Group Publishing Limited, Bingley), pp. 277-319. https://doi.org/10.1108/S1474-7979(2009)0000020014
- 24. Hosseini, E., Saeida Ardekani, S., Sabokro, M. and Salamzadeh, A. (2022), The study of knowledge employee voice among the knowledge-based companies: the case of an emerging economy, *Revista de Gestão*, 29(2), pp. 117-138. https://doi.org/10.1108/REGE-03-2021-0037
- 25. Holton, J. A. (2010). The Coding Process and Its Challenges, The Grounded Theory Review, 9(1).
- 26. Jensen, M. C. and Meckling, W.H. (1976) Theory of the Firm: Managerial Behavior, Agency Costs and Ownership Structure. *Journal of Financial Economics*, 3, pp. 305-360.
- 27. Jensen, M. C. and Murphy, K. J. (1990). Performance Pay and Top-Management Incentives, *Journal of Political Economy*, 98 (2), pp. 225-264.
- 28. Jiao, T., Mertens, G. andRoosenboom, P. (2007). Industry valuation driven earnings management (pp. 1-44). ERIM Report Series Research in Management, Working paper, Netherlands, Europe
- 29. Jorissen, A., Lybaert, N. and Van de Poel, K. (2006). Lobbying towards a global standard setter-do national characteristics matter?: an analysis of the comment letters written to the IASB. *International Accounting: standards, regulations and financial reporting*, Amsterdam, Netherlands, pp. 1-40

30. Jones, J. J. (1991). Earnings Management During Import Relief Investigations, *Journal of Accounting Research*, 29(2), pp. 193-228

- 31. Kim, K.S., Lee, J.H. and Park, Y.W. (2022). Acquiring firms' earnings management in stock-for-stock mergers within Korean business groups, *Managerial Finance*, 48(1), pp. 27-48. https://doi.org/10.1108/MF-05-2020-0262
- 32. Kong, G. (2022). Causal effects of corporate taxes on private firms' earnings management: a regression discontinuity analysis, *China Finance Review International*, ahead-of-print. https://doi.org/10.1108/CFRI-10-2021-0210
- 33. Koolivand, A., Salehi, M., Arabzadeh, M. and Ghodrati, H. (2021). The relationship between knowledge-based economy and fraudulent financial reporting, *Journal of Facilities Management*, ahead-of-print. https://doi.org/10.1108/JFM-07-2021-0076
- 34. Lin, B. and Wu, N. (2022). Do heterogeneous oil price shocks really have different effects on earnings management?. *International Review of Financial Analysis*, 79(28), A. 102006.https://doi.org/10.1016/j.irfa.2021.102006
- 35. Lin, Y. M. and Shen, C. A. (2015). Family firms' credit rating, idiosyncratic risk, and earnings management. *Journal of Business Research*, 68(4), pp. 872-877.https://doi.org/10.1016/j.jbusres.2014.11.044
- 36. Mangala, D. and Dhanda, M. (2021). Earnings management and listing day performance of IPOs in India, *Journal of Accounting in Emerging Economies*, ahead-of-print. https://doi.org/10.1108/JAEE-01-2021-0032
- 37. Mangala, D. and Singla, N. (2021). Do corporate governance practices restrain earnings management in banking industry? Lessons from India, *Journal of Financial Reporting and Accounting*, ahead-of-print. https://doi.org/10.1108/JFRA-02-2021-0060
- 38. Honcharenko, M(.2019). Formation of an Earnings Management Mechanism for Commercial Enterprises, *Accounting and Finance, Institute of Accounting and Finance*, Working papers, Kharkiv, Ukraine, pp. 154-158
- 39. Mohammadkazemi, R., Talebi, K. and Davari, A. (2021). Investigating the Impact of business model innovation on creation of competitive advantage with the mediating effects of entrepreneurial empowering (Case Study: ICT-Based Knowledge-Based Companies). *Journal of Entrepreneurship Development*, 14(2), pp. 321-329 (In Persian). https://dx.doi.org/10.22059/jed.2021.315134.653534
- 40. Moisio, S. (2018). Geopolitics of the knowledge-based economy. Taylor & Francis. Helsinki, Finland
- 41. Octaviani, S. and Kartikaningdyah, E. (2019). Effect Of Corporate Governance (Woman's Executive Board), Company Size And Leverage On Profit Management. *Journal of Applied Managerial Accounting*, 3(1), pp. 51-65.https://doi.org/10.30871/jama.v3i1.955
- 42. Oktaviani, M. and Mochklas, M. (2020). Free Cash Flow, Size, and Earning Management. Advances in Social Science, *Education and Humanities Research*, 436, pp. 62-65.
- 43. Osma, B. G., Gomez-Conde, J. and Lopez-Valeiras, E. (2022). Management controlsystems and real earnings management: Effects on firm performance. *Management Accounting Research*, 55(2), A.100781.https://doi.org/10.1016/j.mar.2021.100781
- 44. Rezaei Lashkjany, H., Samadi Largani, M. (2017). A Comparative Study of the Relationship between Real Earnings Management and Earnings Management Based on Accruals to Achieve an Average Profitability, *International Journal of Finance and Managerial Accounting*, 2(7), pp. 41-53.
- 45. Roychowdhury, S. (2006) Earnings management through real activities manipulation, *Journal of Accounting and Economics*, 42(3), pp. 335-370

46. Scott, W. R. (2015). Financial Accounting Theory, Seventh Edition, Prentice-Hall, Toronto, Canada.

- 47. Skrodzka, I. (2016). Knowledge-based economy in the European Union—Cross-country analysis. *Statistics in Transition New Series*, 17(2), pp. 281-294. https://doi.org/10.21307/stattrans-2016-019
- 48. Strauss, A. L., Corbin, J. M., Niewiarra, S. and Legewie, H. (1996). *Grounded theory: Grundlagenqualitativersozialforschung*. Weinheim: Beltz, Psychologie-Verlag-Union. Germany
- 49. Tabassum, N., Kaleem, A. and Nazir, M. S. (2015). Real earnings management and future performance. *Global business review*, 16(1), pp. 21-34.https://doi.org/10.1177%2F0972150914553505
- 50. Viana Jr, D.B.C., Lourenço, I. and Black, E.L. (2022). Does national ethical judgement matter for earnings management?, *Sustainability Accounting, Management and Policy Journal*, 13(2), pp. 519-543. https://doi.org/10.1108/SAMPJ-04-2021-0149
- 51. VrdoljakRaguž, I., BorovacZekan, S. and Peronja, I. (2017). Knowledge as a source of competitive advantage in knowledge-based companies. *DIEM: Dubrovnik International Economic Meeting*, 3(1), pp. 533-544
- 52. Watts, R. L., Zimmerman, J. L. (1990). Positive Accounting Theory: A Ten Year Perspective, *The Accounting Review*, 65 (1), pp. 131-156.
- 53. Zalata, A. M., Ntim, C. G., Alsohagy, M. H. and Malagila, J. (2022). Gender diversity and earnings management: the case of female directors with financial background. *Review of Quantitative Finance and Accounting*, 58(1), PP. 101-136.https://doi.org/10.1007/s11156-021-00991-4
- 54. Zamora, V. L. (2012). Using a Social Enterprise Service-Learning Strategy in an Introductory Management Accounting Course, *Issues in Accounting Education*, 27 (1), pp. 187–226.