

Iranian Journal of Accounting, Auditing & Finance

Quarterly

RESEARCH ARTICLE

Corporate Inertia and Information Asymmetry: Evidence from Iran

Esmaeil Abdi

Department of Accounting, Nour Branch, Islamic Azad University, Nour, Iran

Mehdi Safari Gerayli *

Department of Accounting, Bandargaz Branch, Islamic Azad University, Bandargaz, Iran

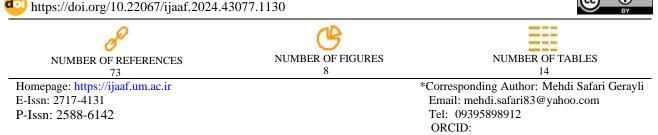
Yasser Rezaei Pitenoei

Department of Accounting, University of Guilan, Rasht, Iran

How to cite this article:

Abdi, E., Safari Gerayli, M., & Rezaei Pitenoei, Y. (2024). Corporate Inertia and Information Asymmetry: Evidence from Iran. Iranian Journal of Accounting, Auditing and Finance, 8(3), 1-25. doi: 10.22067/ijaaf.2024.430771130 https://ijaaf.um.ac.ir/article_43077.html

ARTICLE INFO	Abstract
Article History Received: 2023-09-30 Accepted: 2023-11-10 Published online: 2024-07-06	Corporate inertia, stemming from a reluctance to adapt and innovate over time, poses significant challenges in the modern business landscape, particularly in capital markets. This study examines the impact of corporate inertia on information assymetry within the Iranian capital market. Employing a comprehensive research approach involving meta-synthesis, Delphi analysis, and questionnaire design, we assess corporate inertia. Questionnaires were distributed to managers of sampled companies, with 138 responses included in the statistical analysis. Information asymmetry is measured using three proxies: bid-ask spread, turnover, and the liquidity of the company's stock. The findings indicate a positive and significant relationship between corporate inertia and information asymetry. Our results suggest that corporate inertia fosters a managerial mindset characterized by insularity and resistance to change. This mindset prioritizes individual insights over stakeholder
Keywords: Corporate Inertia, Information Asymmetry, Iranian Capital Market, Managerial Resistance	interests, resulting in a monopolistic control of information disclosure that exacerbates information assymetry in the market.



1. Introduction

Despite decades of scholarly focus and theorizing on managing change and success, failure and dealing with failure remains a captivating, persistent corporation feature (Bruton et al., 2003; Ucbasaran et al., 2013). This constancy acknowledges the ongoing practical placement of failure incorporates, such as strategies for learning from failure (Shepherd et al. 2011), using failure to innovate (McKinley et al., 2014), or incorporating failure for improvement, as well as the ubiquity of Department mortality (US of Labor. corporate https://www.bls.gov/bdm/entrepreneurship/bdm_chart5.htm). Such endurance, however, also brings attention to the positioning of failure in the debate on corporates and their features: Historically welltheorized as a seminal characteristic of all corporates, yet currently presented as either serving change themes or deeply contextualized to change processes (Lewis, 2015; Schwarz, 2012; Suddaby and Foster, 2017). With this positioning and background, we seek to refresh the discussion on corporate inertia, one of the basic tenets of organizational ecology that centers on information asymmetry (Hannan and Freeman, 1989; Mellahi and Wilkinson, 2010). Due to corporate inertia, information asymmetry can appear as one of the most important competitive functions in companies in the market. As Illeditsch et al. (2021) referred to Fama theory, information asymmetry is a kind of information inertia. Fama's efficient markets hypothesis ignited a lot of empirical and theoretical research on the informational role of asset prices. Recent empirical evidence points to the importance of this role since most of the expected excess return is earned around when vital information is released, such as macro and earnings announcement premiums. During such times, prices underreact to news and thus fail to incorporate this information efficiently (Savor, 2012), leading to news momentum, one of the most robust manifestations of which is post-earnings announcement drift. The mechanism that leads to information asymmetry relies on the tradeoff between over and underestimating the informativeness of news that is difficult to link to future asset payoffs.

On the one hand, ambiguity-averse investors who learn such news do not want to respond to it for fear of overestimating its informativeness and, as a result, underestimating the residual risk. On the other hand, investors do not want to ignore news that predicts a drop in the future asset value for fear of underestimating its informativeness. Corporate Inertia Theory points out that a corporation has internal inertia, which prevents it from promptly responding to external environmental changes and engaging in reform. When it tries to change, due to past successful experiences and operation procedures, a corporate will have inertial behaviors in organizational structure, strategy, and policy. Many studies asserted that corporate inertia is not conducive for an organization to information asymmetry, especially in the financial industry (Francis and Smith, 1995; Amabile et al., 1996; Nijssen et al., 2006; Matthyssens et al., 2006).

Large organizations tend to have more organizational inertia, which is more likely to hinder organizational growth and innovation (Godkin and Allcorn, 2008). This can lead to information asymmetry in the long run due to the incapability of the corporation to respond to external changes. Many scholars assumed that corporate inertia causes information asymmetry because it lacks flexible structures for reflecting its information to shareholders in the form of representation theory at the level of companies such as the capital market (Palomino-Tamayo and Timaná, 2022; Schwarz et al., 2020). It is noteworthy that managers and their approaches as decision makers at the company's helm are considered as a stimulus to strengthen the company's inertia, which can lead to information asymmetry. In other words, because some CEOs show a lack of interest in change and a kind of lethargy is seen in their financial operations and decisions (Sadeghi Alavije et al., 2020), corporate inertia is strengthened and under this negative behavioral function and consequently, managerial performance, the layers of power acquired in the managerial position increase the level of opportunism of information concealment in the structures under its leadership. In this situation, the

management seeks to satisfy the needs of external and even internal stakeholders by monopolizing news and information simply by reflecting positive news and hiding negative information, and this leads to information asymmetry (Matoufi and Tabarsa, 2019).

This gap in ongoing inertia development is understandable given that the abovementioned wellaccepted ecology perspective assumes the value of structural stability and its information asymmetry. This gap in ongoing inertia development is understandable given that the abovementioned wellaccepted ecology perspective assumes the value of structural stability and its information asymmetry. Therefore, the importance of this research should be explained from two dimensions.

First, this is the first study that simultaneously presents a model of corporate inertia through qualitative analysis and by measuring the variable of asymmetry of information from the financial statements of capital market companies, based on cross-sectional regression to examine the effect of corporate inertia shows information asymmetry. Although previous research, such as Olaniyi (2019) examined the "Asymmetric information phenomenon in the link between CEO pay and firm performance", Wu et al. (2019) who examined "Board independence and information asymmetry: family firms vs non-family firms" and Majid et al. (2011) who examined "Organizational inertia and change portfolio". However, no research has examined the effect of corporate inertia on information asymmetry. While innovating the research from a methodological point of view, it can be acknowledged that this research can be used to develop a theoretical literature to fill the gap of agency costs to improve the level of oversight, contribute to stakeholder expectations and broaden the level of theoretical knowledge about the subject of research based on the structural characteristics of companies in different societies and capital markets.

Secondly, in accordance with the recommendations of the Iran Stock Exchange Organization under Articles (2) and (3) of the Corporate Governance Instruction under the banner of paragraphs 8, 11 and 18 of Article 7 of the Securities Market Law of the Islamic Republic of Iran (approved by the Islamic Consultative Assembly in December 2005), regarding the strengthening of governance mechanisms in the field of monitoring decisions of managers (Pourzamani et al., 2014), however, there is a lack of structured rules such as certain standards regarding the tenure of managers or the evaluation of their periods in line with the firm's strategies and the interests of stakeholders. The existence of such gaps in corporate governance mechanisms, while gradually affecting managerial values in the shadow of inertia in the performance of corporate executives, can also, as a tangible external consequence, eventually lead to information asymmetry or at least be an important factor in terms of influencing it. Therefore, conducting this study helps regulators such as policymakers and financial reporting standards setters to improve the financial reporting quality by raising the level of knowledge of stakeholders' information needs to control unpredictable probabilities in their estimates to strengthen the level of investment attractiveness in the capital market by controlling the inertia of the company, and through more oversight in the development of equilibrium values and equality of news coverage and information, strengthen companies' commitment to respecting stakeholder rights and prevent the emergence of capital market abnormalities due to the behavioral opportunities of companies and managers to circumvent the rules and gain more benefits, which is likely to have negative consequences due to the occurrence of mass behavior. Accordingly, this research first provides a corporate inertia framework in the qualitative section and then examines its effect on information asymmetry.

2. Literature Review and Hypothesis Development

In this section, the theoretical literature with a focus on theoretical reinforcement of research to test the hypothesis is presented.

2.1 Information asymmetry

According to contract theory and economics, information asymmetry is an important and thoughtprovoking concept in agency theory that examines transactions between investors and the firm. Accordingly, it has an advantage when one party to the transaction has more or better information than the other party. This creates a power imbalance in transactions that can sometimes lead to market failure or, at worst, market failure due to poor selection and the risk of mistrust. Prior research as Jayasimha (2022), Rehman et al. (2022) and Iqbal and Santhakumar (2018) in the context of the business-to-business exchange considers "information" as a treasured possession and suggests that the seller mostly has greater information about the task compared to the buyer, hence, a buyer desirous of controlling sellers opportunistic behavior and reduce information asymmetry can invest in information systems.

The theory of information asymmetry was first proposed by Akerlof (2002) and according to this theory, in the presence of inequality in access to information, the market equilibrium in the acquisition of profits is disturbed and the returns and risks of the decision unequally lead the market flow to inefficiency. In other words, the asymmetric distribution of information leads to abnormal returns for traders with confidential information. Also, it causes ambiguity and uncertainty for some investors in the capital market due to incorrect transaction choices. On the other hand, public trust in the capital market will decrease and cause capital to leave (Hu & Fu, 2022). Information asymmetry tends to be greater for credence goods such as professional services (e.g. advertising and media planning); credence goods are difficult to understand and evaluate both before and after consumption (Xia et al., 2022).

Khatali (2020), in terms of the importance of information asymmetry in the capital market, presented its implications in a study conducted in the form of content analysis in the following order.

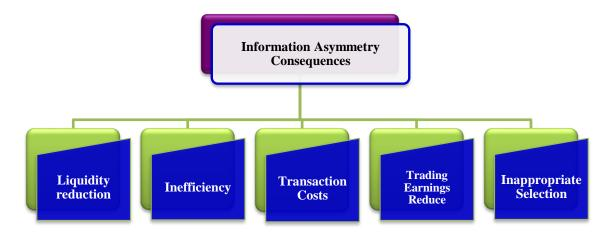


Figure 1. Consequences of information asymmetry

According to this framework, incorrect selection is one of the consequences of information asymmetry, which refers to a situation in which sellers have information that buyers are unaware of. In this case, the increase in the level of information asymmetry is shown by expanding the difference in the proposed range of stock buying and selling prices. Marketers use the increase in this difference to compensate for the risk of incorrect selection (Hajiha et al. 2018).

On the other hand, under high information asymmetry, the willingness to trade decreases, increasing stock selling transactions. Therefore, under a lack of equal knowledge of the information provided, trading profits decrease and transaction costs increase (Imany and Dastgir, 2018). On the

other hand, as information asymmetry increases, market efficiency decreases, and many future plans and projects that could lead to higher returns stop as the stock exchange ratio decreases. In other words, information asymmetry prevents the exchange of assets at an efficient price and reduces costs, ultimately leading to problems in raising the capital and liquidity required for issuing firms (Li, 2020).

Finally, information asymmetry between market traders leads to the selection and maintenance of different portfolios by them. Therefore, traders with little information will try to maintain assets that can compensate for the weakness caused by unequal information. This will lead to lower prices for securities with high information asymmetries, which will reduce the liquidity of stocks in the capital market (Vayanos and Wang, 2012).

2.2 Corporate inertia

Inertia and flexibility are two opposing terms in the behavioral literature. Inertia manifests in various ways in analyzing organizational behavior, such as suppressing valuable information and the unwillingness to give feedback, dry and inflexible rules, prejudice, etc. (Ebrahimi, 2016). Lack of flexibility due to an inertial attitude causes the company to be unable to adapt to environmental changes, resulting in stagnation of decision-making functions and, consequently the emergence of inertia in the company as a whole. A review of the existing theoretical and experimental literature on the formation of organizational inertia helps identify this phenomenon's various dimensions and components and helps researchers and managers better understand this phenomenon and take appropriate measures to eliminate this situation (Allcorn and Godkin, 2011). The concept of inertia is also used for human behavior, showing that people often use old methods to deal with problems and show a negative reaction or resistance to change. Problem-solving approaches and similar reasoning are commonly used to save time and avoid risk. In strategic change, inertia tends to remain in the current situation and resist redesigning the company's strategy outside its current form (Ghaffari and Rostamonia, 2017). For many executive teams, the battle with the demon of organizational inertia is one of the most significant challenges; sadly, the devil usually wins. In the same way, in modern organizational theory, inertia is considered the highest contaminating factor that adversely affects firm change results (Palomino-Tamayo and Timaná, 2022). Corporate inertia is the stability of products, processes and policies that sustain an organization's deficient adaptation to the changing environment (Shaik et al., 2022). Godkin and Allcorn (2008) considered organizational inertia to include three dimensions, which are:

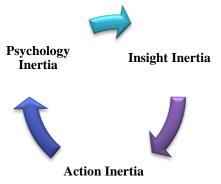


Figure 2. Dimensions of organizational inertia

Insight inertia is related to mental models and theories of action. In contrast, action inertia is examined from the two dimensions of management assumptions and default control and psychological inertia is examined in terms of stress and anxiety and defense mechanisms of response to change (Sillic, 2019). In contrast, Polites and Karhama (2012) have introduced five types of inertia: 1. Cognitive inertia: This type of inertia states that key managers, while aware that there may be better, more effective, and more efficient alternatives, consciously insist on using existing systems and procedures; 2. Behavioral inertia: This type of inertia indicates that company managers continue to use existing methods because they are accustomed to these methods and have become accustomed to them in the past; 3. Social cognitive inertia: Company managers continue to use existing processes and methods because changing existing methods and procedures is faced with employee resistance and changing the values and norms of the organization is not easily possible. 4. Economic inertia: Changing the company's existing processes is difficult due to its high costs. Therefore, acting according to existing traditional processes because the change in existing practices is opposed or hindered by partners and strategic stakeholders (Malakar et al., 2018).

2.3 Corporate inertia and information asymmetry

Organizational structures, which by nature have a board of directors and a CEO, are always confronted with the theoretical presuppositions of opportunistic behavior in theories such as agency theory. Because the CEO is in a situation where the supervisory structures do not have the necessary power, managers may coordinate with the board to pursue certain interests. On the other hand, management may prioritize its own interests by distorting the facts (Setayesh and Ghayouri, 2018). According to the theory of corporate inertia, several aspects of organizational structure arise from strong internal forces that constrain structural changes. For this reason, operationalizing this definition of corporate inertia as a composite using an index of three factors available in the dataset and the content analysis from the annual reports, such as introducing new products, business-to-business firms and CEO tenure (Chen et al., 2022).

Organizational structures lose regulatory incentives due to the reduction of the necessary effectiveness of management, and by creating corporate inertia, power is placed in the manager's possession. For structures with a representative nature, these conditions can confirm the opportunism of managers in organizational decisions, especially the disclosure of financial information (Xu and Cheng, 2020). In such a situation, in practice, the company's intelligence functions transmit the news to the market based on the level of monopoly created based on the protection of individual or group interests of the company's managers and refrain from fully disclosing news and information that may lead to mass behavior by shareholders (Rezaei Pitenoei et al., 2017). Information monopoly, due to the inertia of managers, puts them in a position to provide information selectively and in accordance with their utilitarian vision to consolidate their managerial position and meet the minimum expectations of external stakeholders (Ye et al., 2021).

In other words, they decide to disclose information based on cost and benefit. In this regard, Huang and Gao (2022) stated that the information asymmetry channel is the main channel through which strategic inertia promotes capital structure persistence. Consistent with imprinting theory, Rajan (2012) explores the relationship between organizational transformation and financing and indicates that one of the reasons why the firm needs a second transformation is to finance. Focusing on non-financial strategy, it can be assumed that the positive effect of firm inertia on information asymmetry may come from the difficulty of adjusting organizational strategy and the impact of stock price crash risk (Casamatta and Guembel, 2010). From the perspective of information asymmetry, strategic inertia can help listed companies maintain capital structure persistence by reducing the information asymmetry between the company and investors.

Based on the definition of strategic inertia, the firms with higher strategic inertia have released

more relevant information since they first put forward the strategy, so these firms have a low level of information asymmetry (Huang and Gao, 2022). Prior research indicates that asymmetric information comes from assets-in-place and future growth opportunities (Wu and Wang, 2005). Some scholars propose that asymmetric information about assets in place leads to the adverse selection of new equity issues (Myers and Majluf, 1984), while other scholars indicate more asymmetric information that arises from growth opportunities rather than assets-in-place can facilitate new equity issues (Wu and Wang, 2005). Gerwanski et al. (2019) Found that the number of board members can have either a positive (due to greater expertise and better supervision of management) or negative (due to increased organizational inertia) impact on Materiality Disclosure Quality (MDQ) (Amran et al. 2014; Fasan and Mio, 2017).

In fact, by reviewing these studies empirically along with the theoretical literature, justifying the role of corporate inertia in the actions of managers can be due to the ownership of managers in hiding bad news due to the structural power created in the management layers of companies. Organizational inertia strengthens the power of managers and thus motivates them to use the firm's resources for their personal benefit. Engaging the company in monopolizing selective news releases will positively impact information asymmetry.

Therefore, as can be seen, most of the research has examined the working mechanisms of managers as examples in financial and accounting topics and less research has been done to examine the consequences such as information asymmetry, to create a model of the foundations of the formation of opportunistic behaviors of managers. Therefore, relying on the theoretical and empirical support expressed, the following hypothesis is examined for testing in the Iranian capital market:

Research hypothesis: Corporate inertia positively and significantly affects information asymmetry.

3. Research Methodology

The present study is applied in terms of research purpose and descriptive-correlational research in terms of data collection. Also, in terms of the reasoning method, it is deductive-inductive and due to the study of data related to a specific period, the data analysis method is cross-sectional and based on the path analysis method. The statistical population studied in this study includes all companies listed on the Tehran Stock Exchange in 2021. Our final example is companies that meet the following conditions:

- 1. Companies that are members of the stock exchange from the beginning to the end of 2021.
- 2. In order to increase comparability, their fiscal year should end in March.
- 3. They have not changed their activity or financial year during the mentioned year.
- 4. Not to be part of investment and financial intermediation companies (investment companies were not included in the statistical community due to the differences in their activities with other companies).

After applying the above restrictions, 162 companies listed on the Tehran Stock Exchange were selected as a research sample. The mentioned questionnaire was sent to the managers of these companies. Finally, after many follow-ups, 138 questionnaires were completed, returned, and used as a final sample for analysis. The final analysis of the collected data was performed using the structural equation modeling method and the partial least squares analysis method using PLS software.

۷

3.1 Research variables

3.1.1 Dependent variable

The independent variable of this research is information asymmetry. To measure this variable, following the research of Fakhari and Rezaei Pitenoei (2017), the following observable variables have been used to measure it:

The bid-ask spread is used in the following order, following the research of Lotito et al. (2020):

$$BID - ASK SPREAD_{it} = \frac{1}{D_{it}} \sum_{1}^{D_{it}} \frac{(Ask \operatorname{Price}_i - Bid \operatorname{Price}_i)}{(Ask \operatorname{Price}_i + Bid \operatorname{Price}_i)/2} \quad Equation (1)$$

 $BID - ASK SPREAD_{it}$ The bid-ask spread of the company's shares in year t; Ask Price_i The highest selling price of the company i; Bid Price_i The lowest bid price of the company i; D_{it} is the number of days in year t in which the last bid price and the last daily bid price are available for i stock.

Frequencies of turnover Companies with high information asymmetry will have lower turnover. Because ignorant traders know that they will suffer losses when dealing with knowledgeable people, they are less likely to trade in the shares of these companies. Therefore, the number of stock rotations is used as an inverse measure of information asymmetry (Mohd, 2005):

$$TURNOVER_{it} = \frac{1}{D_{it}} \sum_{1}^{D_{it}} \frac{\text{shares traded}_{i}}{\text{Shares Outstanding}_{i}}$$

In this regard:

 $TURNOVER_{it}$: Total number of times i company turnover in year t; shares traded_i: the number of daily traded shares of the company i; Shares Outstanding_i Total number of shares issued by the company i; Dit: is the number of days in year t in which the stock of company i was traded.

Amihud (2002): The clearer the information environment, the lower the level of market information asymmetry and the higher the liquidity of the company's stock. Therefore, AmiHood's lack of liquidity ratio directly measures the company's information asymmetry.

$$ILIQ_{it} = \frac{1}{D_{i,t}} \sum_{1}^{D_{it}} \frac{|R_i|}{VOL_i}$$

In the above relation:

 $ILIQ_{it}$ Company i's liquidity criterion in year t; $|R_i|$ The absolute value of the daily stock return of the company i; : VOL_i Rial volume of daily transactions of company i

3.1.2 Dependent variable

In this study, meta-synthesis analysis is used for measurement since there is no instrumental basis for measuring this research's exogenous (independent) variable, i.e., corporate inertia at the capital market level. This analysis provides the basis for formulating effective components consistent with the firm's inertia in the capital market. For this purpose, relying on the meta-synthesis and Delphi analysis process, this study seeks to develop a tool to measure this variable at the capital market level.

Equation (3)

Equation (2)

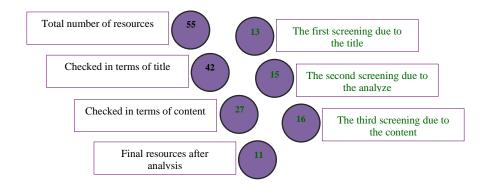


Figure 3. Screening analysis process of research appropriate to the purpose of the research to identify topics

It should be noted that the 11 initial types of research should be analyzed in the third step in terms of critical evaluation with the participation of research experts. This process includes the following 10 criteria, which are examined based on a minimum score of (1) and a maximum of (5). The total score based on 10 criteria can be 50, and if a research score is 30 or more, it enters the fourth step.

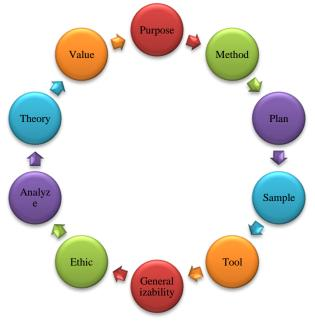


Figure 4. Criteria for the critical appraisal process

Based on a better understanding of the analysis process in this step, with the participation of research experts, 11 approved initial researches will be analyzed for points based on critical appraisal analysis. Based on a better understanding of the analysis process in this step, with the participation of research experts, 11 approved initial researches will be analyzed for points based on critical evaluation analysis.

٩

RESEARCH ARTICLE

				Table	1. Critic	al appraisal a	nalysis				
	1	2	3	4	5	6	7	8	9	10	11
Appraisal Criteria	Mikalef et al. (2021)	Lovallo et al. (2020)	Crepin and Neavdal (2020)	Ispano (2018)	Lin et all (2018)	Dayanandan et al. (2017)	Kumar et al. (2017)	Marjanian et al. (2020).	Pourheidari and Forughi. (2019).	Taheri et al. (2018)	Seyednejad Fahim et al.(2018)
Purpose	3	4	3	2	3	3	4	3	3	3	4
Method	4	3	3	3	3	3	3	4	5	4	3
Plan	4	4	4	3	4	3	4	3	4	4	4
Sampling	4	4	3	3	3	4	4	3	3	4	4
Collecting	4	3	4	3	4	3	4	2	4	4	3
Generalization	3	4	3	2	5	4	4	3	3	3	4
Ethical	4	4	3	3	4	4	4	2	3	4	4
Analyze	5	3	3	3	۵	3	4	3	3	5	3
Theoretical	4	4	3	3	4	4	3	2	4	4	4
Value	4	4	4	3	4	4	4	3	4	4	4
Total	39	37	33	28	39	34	37	28	36	39	37

Based on the results of this analysis, it was found that 2 studies that did not obtain the required score (more than 30 points) were excluded from the study. In order to determine the themes of evaluating the organizational inertia of managers, the following scoring method is used. Based on this method, all sub-criteria extracted from the text of approved articles are written in the table column. Then, the approved researchers' names are given in each table's row. Based on each researcher's use of the sub-criteria written in the table column, the symbol " \checkmark " is inserted, then the scores of each \checkmark are added together in the sub-criteria column, and scores above the Mean of the researchers are selected as research components.

Research Status	Researchers	Social Inertia	Insight Inertia	Cultural Inertia	Structural Inertia	Perceptual Inertia
	Mikalef et al. (2021)	-	\checkmark	-	\checkmark	-
	Lovallo et al. (2020)	-	\checkmark	-	-	\checkmark
International	Crepin and Neavdal (2020)	-	\checkmark	\checkmark	-	\checkmark
sma	Lin et al. (2018)	\checkmark	\checkmark	-	-	-
Inte	Dayanandan et al. (2017)	-	-	-	\checkmark	\checkmark
	Kumar et al. (2017)	-	\checkmark	\checkmark	-	\checkmark
al	Pourheidari and Forughi (2019).	-	-	-	\checkmark	-
Internal	Taheri et al. (2018)	\checkmark	-	-	\checkmark	-
Int	Seyednejad Fahim et al. (2018)	-	-	-	\checkmark	\checkmark
Total		2	5	2	5	5

Table 2. Analysis of research components

According to the approval of 9 kinds of research in the critical evaluation process, the main components that have obtained more than half of the approved research are approved as the main components in determining the research themes. In this section, after analyzing the theoretical foundations of approved research and confirming the three main components, the contents of the research have been determined according to Table (3).

Main	Table 3. Themes of managers' organizational inertia			_			_	
Components	Research Propositions	7	6	5	4	3	2	1
Insight Inertia	Lack of knowledge about the information content required by shareholders The feeling of lack of support for corporate governance Lack of job identity of managers Lack of job commitment of managers Lack of insight and belief in the need for change and dynamism Lack of managers 'insight in protecting shareholders' rights The inability of managers to recognize the information needs of stakeholders Negative perception of fear of losing managerial position Perceived negative benefits							
Structural Inertia	Ineffectiveness of independent auditing Lack of mandatory policies on managers' decisions Lack of regulatory requirements The existence of poor accounting standards Lack of proper internal control structures The structural complexity of companies Lack of dynamics of board features The role of managers' duality Inadequacy of stakeholder information needs with the culture of							
	desirability							
Perceptual Inertia	Perceptual errors of managers Lack of job motivation of managers Source of external control of managers Existence of conflicts in managers' job perception Perception of psychological contract violation Existence of the power-seeking nature of managers Low degree of tolerance for managers' ambiguity Stress tolerance and control threshold							
Pero								

. .

Then, in order to ensure the identified components and propositions, Delphi analysis was used to reach the theoretical saturation point. For this purpose, these statements were provided to experts for a survey in the form of a checklist of 7 options, which Table (4) shows the results of Delphi analysis.

RESEARCH ARTICLE

	Table 4. The process of the proces of the process of the process of the process of the p		first round of 1	•		econd round of Delphi	
Main Components	Propositions	Mean	Coefficient of agreement	Merge	Mean	Coefficient of agreement	Result
	Lack of knowledge about the information content required by shareholders	3	0.200	-		Delete	
	The feeling of lack of support	5	0.500		5.100	0.550	Confirr
rtia	for corporate governance Lack of job identity of managers Lack of job identity of managers Lack of insight and belief in the	4.98 5	0.510 0.520	Merge	5.500	0.750	Confir
Insight Inertia	need for change and dynamism in the face of social and environmental expectations	6	0.800	-	6.200	0.850	Confir
Ins	Lack of managers 'insight in protecting shareholders' rights	5.300	0.650	-	5.500	0.750	Confir
	Negative perception of fear of losing managerial position	6	0.800	-	6.200	0.850	Confir
	Negative perception of fear of losing managerial position	5.300	0650	-	5.500	0.750	Confir
	Perceived negative benefits	5.500	0.750	-	6.100	0.820	Confir
	Ineffectiveness of independent auditing	4	0.350	-		Delete	
	Lack of mandatory policies on managers' decisions	4.900	0.490	Merge	5.200	0.650	Confir
	Lack of regulatory requirements	5	0.520				
lertia	The existence of poor accounting standards	5.300	0.650	-	5.500	0.750	Confir
ral Ir	Lack of proper internal control structures	5	0.500		5.100	0.550	Confir
Structural Inertia	The structural complexity of companies	3.500	0.300	-		Delete	
S	Lack of dynamics of CEO	4	0.350	-		Delete	
	features The role of managers' duality	5	0.500	-	5.100	0.550	Confir
	Inadequacy of stakeholder information needs with the culture of desirability	5.200	0.650	-	5.500	0.750	Confir
	Perceptual errors of managers	5.500	0.750	-	6.100	0.820	Confir
	Lack of job motivation of managers	5.300	0.650	-	5.500	0.750	Confir
	Source of external control of managers	5	0.500	-	5.100	0.550	Confir
iertia	Existence of conflicts in managers' job perception	4	0.350	-		Delete	
ual In	Perception of psychological contract violation	5.200	0.650	-	5.500	0.750	Confir
Perceptual Inertia	Existence of the power-seeking nature of managers	5.500	0.750	-	6.100	0.820	Confir
Pć	Low degree of tolerance for managers' ambiguity	5.300	0.650	-	5.500	0.750	Confir
	Stress tolerance and control threshold	5	0.500		5.100	0.550	Confir
	Lack of self-confidence of managers	5.400	0.700	-	6.300	0.880	Confir

of the first and second stops of the Delphi analysis Table 1 The

Delphi analysis found that in two rounds, 5 items were removed from the corporate inertia evaluation themes, and 4 themes were merged because, according to the Likert scale, 7 options scored below 5 and their agreement coefficient was below 0.5. Has been removed on that basis. Therefore, the corporate inertia model can be presented in the following order:

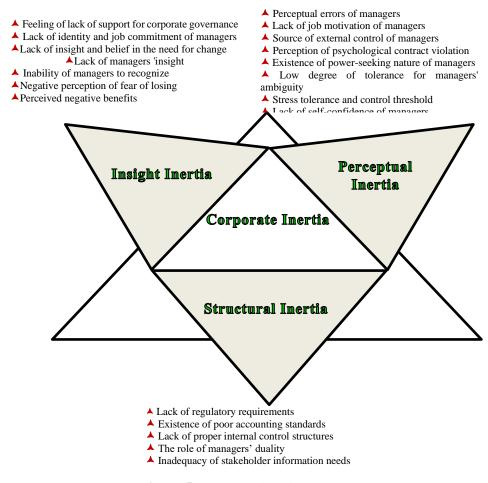


Figure 5. Corporate inertia pattern

Then, the questionnaire questions should be determined based on the organizational inertia model. Based on this, a total of 20 theoretical screening topics were approved by the relevant researchers. A questionnaire will be developed based on the specified propositions to measure this variable.

17

Components	Table 5. Questionnaire of corporate inertia assessment them Propositions		Likert Scale
components	-	7	6 5 4 3 2 1
Insight Inertia	Is the feeling of lack of support for corporate governance an important factor in organizational inertia? Will managers' lack of identity and job commitment lead to organizational inertia? Is the lack of insight and belief in the need for change and dynamism in the face of social and environmental expectations a factor in creating organizational inertia? Is the lack of insight of managers in protecting the rights of shareholders considered a factor in decision-making regarding information disclosure? To what extent is managers' inability to recognize stakeholders' information needs an important factor in organizational inertia? To what extent is the negative perception of fear of losing a managerial position an important factor in organizational inertia? To what extent is perceived negative benefit an important factor in organizational inertia?		
Structural Inertia	Is the existence of poor accounting standards considered a factor for corporate inertia? To what extent does the lack of mandatory requirements and policies affect the formation of inertia of the organization's managers? To what extent is the lack of optimal internal control structures a factor for corporate inertia? Is the dual role of managers on the board and the position of CEO considered a basis for corporate inertia? To what extent does the incompatibility of stakeholder information needs with the culture of information desirability in the company structure cause the organizational inertia of managers?		
Perceptual Inertia	Is the source of external control of managers considered a basis for corporate inertia? To what extent is managers' lack of job motivation considered a basis for corporate inertia? To what extent do managers' perceptual errors cause the formation of their in-person inertia? To what extent does the perception of a violation of the psychological contract cause the formation of in-person inertia in managers? Is the existence of a power-seeking trait of managers considered a basis for corporate inertia? Does the low degree of tolerance of managers' ambiguity cause the formation of their in-person inertia? Does the lack of self-confidence of managers cause the formation of their inner inertia? Is a low stress tolerance threshold a basis for corporate inertia?		

Table 5. Questionnaire of corporate inertia assessment themes

As can be seen, the above questionnaire in the form of 20 questions and 3 sub-components of individual insight into organizational inertia, Structural causes of organizational inertia and psychological causes of organizational inertia, have been developed. The questionnaire is graded on a five-point Likert scale (I strongly agree = 5, I agree = 4, I have no opinion = 3, I disagree = 2 and strongly disagree = 1). Therefore, according to the dimensions of research variables, the theoretical framework for testing the research hypothesis is presented in the following order:

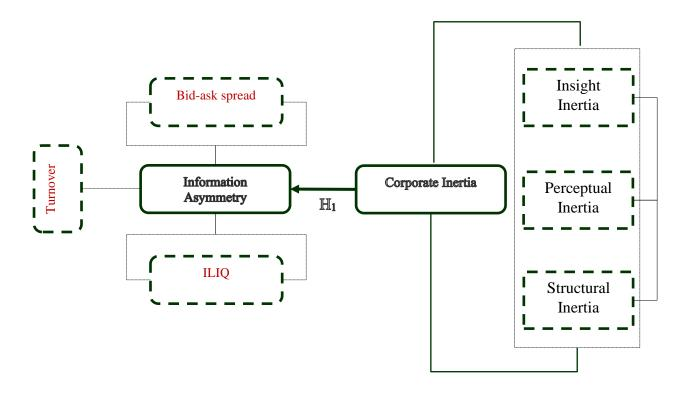


Figure 6. Research hypothesis test framework

4. Research findings

Descriptive statistics is a basis for identifying the tested variables in research, measured by indices such as central and dispersion indexes. According to the results:

Table	Table 6. Descriptive statistics pf the research variables									
Variable	Mean	Mean	Minimum	Maximum	Standard deviation					
Insight Inertia	3.760	3.430	1.000	5.000	0.710					
Perceptual Inertia	3.840	3.600	1.000	5.000	0.690					
Structural Inertia	3.510	3.000	1.000	5.000	0.840					
BID – ASK SPREAD	0.131	0.128	0.003	0.678	0.152					
TURNOVER	-0.002	-0.001	-0.005	-0.000	0.091					
ILIQ	0.003	0.003	0.000	0.057	0.102					

4.1 Fitness of measurement models

Three reliability criteria, convergent validity and divergent validity, were used to determine the fitness of the measurement models. To investigate the reliability of the measurement model, the coefficients of factor loads, Cronbach alpha coefficient, and compound reliability were used.

Factor	Index	Questions F	actor loading	g Factor	Index	Questions Fa	actor loading
		Ins ine 1	0.799			Per ine 13	0.728
		Ins ine 2	0.826			Per ine 14	0.714
		Ins ine 3	0.605			Per ine 15	0.505
Insight Inertia Ir	Ins ine	Ins ine 4	0.786	Perceptual	Per ine	Per ine 16	0.752
		Ins ine 5	0.639	Inertia		Per ine 17	0.731
		Ins ine 6	0.736			Per ine 18	0.653
		Ins ine 7	0.542			Per ine 19	0.686
		Str ine8	0.862			Per ine 20	0.725
		Str ine9	0.682		BID – AS	SK SPREAD	0.584
Structural Inertia	Str ine	Str ine10	0.695	Information Asymmetry	TURI	NOVER	0.956
		Str ine11	0.559		II	LIQ	0.963
		Str ine12	0.608			-	

Table 7. Factor loading

The benchmark value for the appropriateness of the coefficients of factor loads is 0.4. According to Table (7), all values of the coefficients of factor loads of the questions are bigger than 0.4, indicating the appropriateness of this criterion. Considering the data analysis algorithm in PLS, the measurement of the factor loads of the questions is followed by calculating and reporting the Cronbach alpha coefficients and compound reliability, the results of which are presented in Table (8).

Table 8. Results of Cronbach alpha and compound reliability of the latent variables

Symbol	Cronbach alpha (α>0.7)	Compound reliability (CR>0.7)
Corporate Inertia	0.783	0.708
Information Asymmetry	0.706	0.818
Insight Inertia	0.834	0.876
Perceptual Inertia	0.840	0.878
Structural Inertia	0.714	0.816

Because the appropriate value for Cronbach alpha and compound reliability coefficients is 0.7 and, according to the findings in the above table, these criteria have obtained appropriate values for latent variables, the measurement models of the present research can be confirmed to be appropriate. The second criterion for examining the fitness of the measurement models is convergent validity, which addresses the correlation of each structure with the questions (indices).

· 1.1. 61 · ·

Table 9. Results of convergent validity of latent variab					
Symbol	Mean Variance Extracted (AVE>0.5)				
Corporate Inertia	0.548				
Information Asymmetry	0.640				
Insight Inertia	0.507				
Perceptual Inertia	0.577				
Structural Inertia	0.575				

T 1 1 0 D 1

Because the appropriate value for AVE is 0.7 and, according to the findings in Table (9), this criterion has obtained appropriate values for latent values, the convergent validity of the present work is approved. Divergent validity is the third criterion for examining the fitness of the measurement models. The acceptable divergent validity of a model indicates that a structure in the model has more interactions with its indices than other structures. Divergent validity is acceptable when the AVE for each structure is higher than the common variance between that structure and other structures in the model. According to Table (10), the mean square root value of the common values of the latent variables in the present study, which are placed in the main diameter of the matrix, is higher than their

correlation values, which are placed in the entries at the bottom right side of the main diameter, indicating that each structure in the research model has more interactions with its indices than other structures. This indicates the appropriate divergent validity and fitness of the measurement models of the research.

Table 10.	Table 10. Fornell & Larcker matrix for examining the divergent validity									
	Corporate Inertia	Information Asymmetry	Insight Inertia	Perceptual Inertia	Structural Inertia					
Corporate Inertia	0.669									
Information Asymmetry	0.059	0.800								
Insight Inertia	0.730	0.139	0.712							
Perceptual Inertia	0.656	-0.037	0.213	0.691						
Structural Inertia	0.638	0.010	0.216	0.131	0.689					

Regarding reliability, convergent validity, and divergent validity, it is observed that the measurement models of the structural equation modeling (SEM) can favorably measure the latent variables of the research. Thus, the fitting of the research structural model is evaluated in the following.

4.2 Fitness of structural model

After assessing the validity and reliability of the measurement model, the structural model was evaluated through the relations between the latent variables. In this study, two criteria of coefficient of determination (R^2) and predictive power (Q^2) are used.

Coefficient of Determination (R^2) and Predictive Power (Q^2)

 R^2 is a measure that indicates the influence of an exogenous variable on an endogenous variable. According to Figure (2), the value of R^2 is calculated for the endogenous constructs of the research so that the suitability of the structural model fit can be confirmed. Moreover, to evaluate the predictive power of the model, a measure called Q^2 was employed. Considering the results of this measure in Table (11), it can be concluded that the model has a "strong" predictive power.

Table 11. The values of the coefficient of determination (R^2) and predictive power (Q^2)

Variable	Q^2	R ²
Information Asymmetry	0.013	0.304
Insight Inertia	0.246	0.534
Perceptual Inertia	0.193	0.430
Structural Inertia	0.176	0.407

After fitting the measurement part and structural part of the model of this study, in order to control the overall fit of the model, a measure called goodness of fit (GOF) was used; three values of 0.01, 0.25, and 0.36 were introduced as weak, medium and strong values. This criterion is calculated through the equation (4):

 $GOF = \sqrt{Communalities \times \overline{R^2}}$

Equation (4)

 $\overline{\text{Communalities}}$ Is the Mean of the common values for the latent variables of the research and R² is the Mean value of the coefficient of determination for the model's endogenous variables.

Table 12. The value of Communalities and R^2				
Symbol	Communality	R ²		
Corporate Inertia	0.659	-		
Information Asymmetry	0.637	0.304		
Insight Inertia	0.647	0.534		
Perceptual Inertia	0.732	0.430		
Structural Inertia	0.628	0.407		

 Table 13. The results of the overall model fitting

_	Communality	$\overline{R2}$	GOF
_	0.66	0.410	0.520

According to the value gained for GOF at a rate of 0.52, the overall model is verified to be a very good fit.

After assessing the fit of the measurement models and the structural model and enjoying the favorable fit of the overall model, according to figures (7) and (8), we check the results of testing the research hypotheses, which have been provided in Table (12). The variables obtained by direct observation of the event act as a measurement indicator of a hidden variable and are specified in the path diagram with a rectangle. Variables that are not directly visible. Hidden variables are examined by linking to measurable (explicit) variables and identified in a circle or ellipse path diagram. The latent variables in the structural equation model are divided into two categories: external¹ and internal².

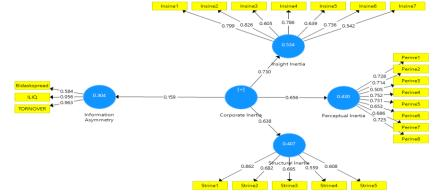


Figure 7. The structural model of the research hypothesis with factor loading coefficients

¹ External hidden variables: are variables that are not considered in the model due to their changes and are not affected by other variables in the model.

² Hidden internal variables: Variables that are affected by one or more other variables.

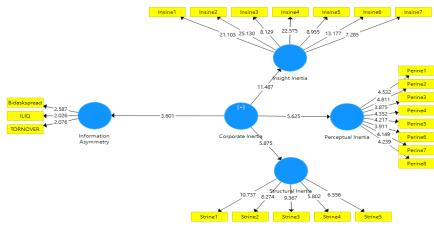


Figure 8. The structural model of the research hypothesis with significant coefficients

Taking into account the structural model and factor loadings, as depicted in Table (17), the result of the research hypothesis test can be observed.

Table 14. The result related to the research hypothesis test					
The causal relationships between research variables	Path coefficient (β)	Significance (T- Value)	Test result		
Corporate inertia has a significant effect on information asymmetry.	0.150	3.600	Confirmation of hypothesis		

Table 14. The result related to the research hypothesis t	tes
--	-----

With respect to Figures (7) and (8), the standardized coefficient (path coefficient), the Corporate inertia has a significant and positive effect on information asymmetry. Since the path coefficient is positive and equals 0.15, the t statistic also equals 3.60. Considering that the t statistic is greater than 1.96 while confirming the result of the hypothesis, it illustrates that Corporate inertia has a significant and positive effect on information asymmetry.

5. Discussion and conclusion

Testing the research hypothesis showed that corporate inertia positively and significantly affects information asymmetry. This result reflects that the dominance of inertia in the company's actions strengthens the negative functions of managers in not disclosing the facts outside the company. Perhaps this issue can be examined from two dimensions. First, the lack of external stimuli such as structural oversight, and second, perceptual disorders and personal insight can be one of the reasons that the company's inertia occurs and causes the company to resist the reflection of news and information and only selectively disclose news that creates a positive feeling in shareholders and refrain from disclosing bad news and create a kind of information monopoly. In this situation, information asymmetry is strengthened and hiding negative news can have consequences such as the risk of falling. Corporate inertia gives managers a kind of utilitarian identity and individual insight characteristics. Perceptual and structural, they form a kind of possessive approach according to which the interests of stakeholders or external stakeholders are not prioritized. These people try to strengthen their position by transmitting the company's positive news while portraying it in the shareholders' minds, unaware that failure to disclose news and information on time can lead the company to a crisis of distrust in the market. In this situation, the flow of information due to the imbalance based on supply and demand in the market by these companies is in its most exclusive state, exposing the company to a serious risk of falling stock prices. Non-disclosure of bad news for a long period is always created in the structural system of companies. Even regulatory bodies, which is often due to the inertia of the company, a lack of mobility in effective monitoring of managers' performance, affecting the difference between intrinsic value The stock market creates a price gap or bubble; this bubble is, in fact, a mass of negative news that, according to the principle of utility in the economy, is transmitted to the market at a saturation point at once, causing the price bubble to burst, resulting in a fall in stock prices. The result of this hypothesis is based on Olaniyi's (2019) research, which corresponds to Agarwal and Chakraverty (2023) and Elbadry et al. (2015).

Based on the obtained result, it is suggested that, based on an effective regulatory development strategy, the upstream institutions of companies such as the Stock Exchange Organization and other institutions related to the development of executive and practical regulations and their application and obligation to the board of directors to communicate and periodically evaluate more enhanced regulatory processes based on corporate governance mechanisms. In this situation, by stimulating external stimuli of monitoring on the one hand and developing the expected values of stakeholders in terms of information transparency on the other hand, the level of sensitivity to managers' decisions regarding timely disclosure of news and information to increase managers to understand that Their position can be assessed by in and out of company institutions and there will be a serious obstacle in their way in terms of utilitarian motives. Under these circumstances, the disclosure of company information is reflected in the market under any circumstances to improve the level of stakeholder decisions and is likely to increase the confidence of shareholders and investors in the capital market. However, due to the relevance of bad news disclosure to managers' characteristics and the incoherence of regulatory standards such as financial and institutional on the other hand, there may be no 100% guarantee for full disclosure of information by managers, so focus on development. Cultural values and the development of social norms in the disclosure of news and information by companies can lead to a kind of self-control in the behavior of managers and increase the level of information symmetry while reducing the company's inertia.

References

- 1. Agarwal, N., and Chakraverty, A. (2023). Growth opportunities, information asymmetry, and dividend payout: Evidence from mandatory IFRS adoption. *European Accounting Review*, 32(1), pp. 113-139. <u>https://doi.org/10.1080/09638180.2021.1938622</u>
- 2. Akerlof, G. A. (2002). Behavioral macroeconomics and macroeconomic behavior. *American Economic Review*, 92(3), pp. 411-433. DOI: 10.1257/00028280260136192
- Allcorn, S., and Godkin, L. (2011). Workplace psychodynamics and the management of organizational inertia. Competitiveness Review: *An International Business Journal*, 21(1), pp. 89-104. <u>https://doi.org/10.1108/10595421111106247</u>
- 4. Amabile, T. M., Conti, R., Coon, H., Lazenby, J., and Herron, M. (1996). Assessing the work environment for creativity. *Academy of management journal*, 39(5), pp. 1154-1184 https://doi.org/10.5465/256995
- 5. Amihud, Y. (2002). Illiquidity and stock return cross sectional and time-series effect, *Journal* of *Financial market*, 5(2), pp. 31-56. <u>https://doi.org/10.1016/S1386-4181 (01)00024-6</u>
- 6. Amran, A., Lee, S. P., and Devi, S. S. (2014). The influence of governance structure and strategic corporate social responsibility toward sustainability reporting quality. *Business Strategy and the environment*, 23(4), pp. 217-235..<u>https://doi.org/10.1002/bse.1767</u>
- Bruton, G. D., Ahlstrom, D., and Wan, J. C. (2003). Turnaround in East Asian firms: Evidence from ethnic overseas Chinese communities. *Strategic Management Journal*, 24(6), pp. 519– 540. <u>https://doi.org/10.1002/smj.312</u>
- 8. Casamatta, C., Guembel, A. (2010). Managerial Legacies, Entrenchment, and Strategic Inertia,

The Journal of Finance, 65(6), pp. 2403-2436, <u>https://doi.org/10.1111/j.1540-6261.2010.01619.x</u>

- Chen, W., Jin, R., and Xie, Y. (2022). Strategic flexibility or persistence? Examining the survival path of export enterprises under COVID-19. *Chinese Management Studies*, 17(2), pp. 320-342. <u>https://doi.org/10.1108/CMS-07-2021-0313</u>
- Crépin, A. S., and Nævdal, E. (2020). Inertia Risk: Improving Economic Models of Catastrophes, *the Scandinavian Journal of Economics*, 122(4), pp. 1259-1285. <u>https://doi.org/10.1111/sjoe.12381</u>
- 11. Dayanandan, A., Donker, H., and Karahan, G. (2017). Do voluntary disclosures of bad news improve liquidity? *The North American Journal of Economics and Finance*, 40(1), pp. 16-29 https://doi.org/10.1016/j.najef.2017.01.002
- Ebrahimi, S. (2016). An introduction to organizational inertia and effective factors on it in organizations of public sector of Iran. *Quarterly Journal of Public Organzations Management*, 4(1), pp. 91-108. 20.1001.1.2322522.1394.4.0.6.7
- 13. Elbadry, A., Gounopoulos, D., and Skinner, F. (2015). Governance quality and information asymmetry. *Financial Markets*, 24(2/3), pp. 127-157. <u>https://doi.org/10.1111/fmii.12026</u>
- Fakhari H, and Rezaei P. Y. (2017). Explaining a Model for Measuring Corporate Information Environment. *Quarterly Financial Accounting Journal*, 9(33), pp. 121-147 <u>https://sid.ir/paper/168161/en</u>
- 15. Fasan, M., and Mio, C. (2017). Fostering stakeholder engagement: The role of materiality disclosure in integrated reporting. *Business Strategy and the Environment*, 26(3), pp. 288-305.. https://doi.org/10.1002/bse.1917
- Francis, J., and Smith, A. (1995). Agency costs and innovation-some empirical evidence. Journal of Accounting and Economics 19(2/3), pp. 383-409. <u>https://doi.org/10.1016/0165-4101(94)00389-M</u>
- Gerwanski, J., Kordsachia, O., and Velte, P. (2019). Determinants of materiality disclosure quality in integrated reporting: Empirical evidence from an international setting, *Business Strategy and the Environment*, 28(5), pp. 750-770. <u>https://doi.org/10.1002/bse.2278</u>
- Ghaffari, R., and Rostamniya, Y. (2017). Organizational Social Inertia and laziness; Dysfunctions of the bureaucratic Organizational culture. *Journal of Public Administration*, 9(2), pp. 307-332. <u>https://doi.org/10.22059/jipa.2017.234155.2019</u>
- Godkin, A., and S. Allcorn. (2008). overcoming organizational inertia: A tripartite model for achieving strategic organizational change. *The Journal of Applied Business and Economics*, 8(1), pp. 82-95. <u>https://www.researchgate.net/publication/267362860</u>
- 20. Hajiha, Z., Jafari, S., and Ranjbar navi, R. (2018). Effect of price gap and inappropriate selection as information asymmetric measures on the level of cash holdings. *Journal of Investment Knowledge*, 7(27), pp. 207-224. <u>http://www.jik-ifea.ir/article_12962.html?lang=en</u>
- 21. Hannan, M. T., and Freeman, J. (1989). Organizational ecology. Cambridge: Harvard University Press.
- Hu, W., and Fu, X. (2022). Does individual investors' online search activities reduce information asymmetry? Evidence from stock exchanges' comment letters in China. Asia-Pacific Journal of Accounting & Economics, 29(3), pp. 582-602. <u>https://doi.org/10.1080/16081625.2020.1754248</u>
- 23. Huang, Z., and Gao, W. (2022). Has the past really passed? Strategic inertia and capital structure persistence. *Managerial and Decision Economics*, 43(4), pp. 883-893. https://doi.org/10.1002/mde.3424
- 24. Illeditsch, P. K., Ganguli, J. V., and Condie, S. (2021). Information inertia. The Journal of

Finance, 76(1), pp. 443-479.. https://doi.org/10.1111/jofi.12979

- 25. Imany, H., and Dastgir, M. (2018). Investigating the Integration between Asymmetric Decrease in Liquidity Trading before Earnings Announcements, The Announcement Return Premium and Profitability News Announcements Using a Simultaneous Equations System. *Journal of Asset Management and Financing*, 6(4), pp. 43-56. <u>https://doi.org/10.22108/amf.2017.21351</u>
- 26. Iqbal, M. and Santhakumar, S. (2018). Information asymmetry and insider trade profitability in India, *Journal of Indian Business Research*, 10(1), pp. 53-69. <u>https://doi.org/10.1108/JIBR-05-2017-0059</u>
- 27. Ispano, A. (2018). Information acquisition and the value of bad news, *Games and Economic Behavior*, 110(2), pp. 165-173. <u>https://doi.org/10.1016/j.geb.2018.03.013</u>
- 28. Jayasimha, K.R. (2022). Client opportunism in agency-client relationship: the role of information asymmetry, *agency response and calculative commitment, Journal of Business & Industrial Marketing*, 37(2), pp. 326-340. <u>https://doi.org/10.1108/JBIM-07-2020-0354</u>
- 29. Khatali, A. (2020). Identifying effects of information asymmetry on firm performance. International Journal of Economics, Finance and Management Sciences, 8(2), pp. 75-91. https://doi.org/10.11648/J.IJEFM.20200802.12
- 30. Kumar, P., Langberg, N., Oded, J., and Sivaramakrishnan, K. (2017). Voluntary disclosure and strategic stock repurchases, *Journal of Accounting and Economics*, 63(2/3), pp. 207-230. https://doi.org/10.1016/j.jacceco.2017.02.001
- 31. Lambert, R. A., Leuz, C., and Verrecchia, R. E. (2021). Information asymmetry, information precision, and the cost of capital. *Review of Finance*, 16(1), pp. 1-29. https://doi.org/10.1093/rof/rfr014
- 32. Lewis, S. (2015). The rise: *Creativity, the gift of failure, and the search for mastery*. New York: Simon and Schuster.
- 33. Li, K. (2020). Does Information Asymmetry Impede Market Efficiency? Evidence from Analyst Coverage, *Journal of Banking & Finance*, 118(1), pp. 74-98. https://doi.org/10.1016/j.jbankfin.2020.105856
- 34. Lin, Z. Y., Chang, C. C., and Wang, Y. H. (2018). The impacts of asymmetric information and short sales on the illiquidity risk premium in the stock option market. *Journal of Banking & Finance*, 94(17), pp. 152-165. https://doi.org/10.1016/j.jbankfin.2018.07.005
- 35. Lotito, G., Migheli, M., and Ortona, G. (2020). Transparency, asymmetric information and cooperation, *European Journal of Law and Economics*, 50(1), pp. 267–294 https://doi.org/10.1007/s10657-020-09669-z
- Lovallo, D., Brown, A, L., Teece, D, J., and Bardolet, D. (2020). Resource re-allocation capabilities in internal capital markets: The value of overcoming inertia, *Strategic Management Journal*, 41(8), pp. 1365-1380. <u>https://doi.org/10.1002/smj.3157</u>
- Majid, A., Yasir, M. T. A. M., and Tabassum, N. (2011). Organizational inertia and change portfolio: An analysis of the organizational environment in developing countries, *African Journal of Business Management*, 5(2), pp. 383-388. <u>http://doi.org/10.5897/AJBM10.368</u>
- 38. Malakar, Y., Greog, Ch., and Van de Fliert, E. (2018). Structure, agency and capabilities: Conceptualizing inertia in solid fuel-based cooking practices, *Energy Research & Social Science*, 40(3), pp. 45-53. <u>https://doi.org/10.1016/j.erss.2017.12.002</u>
- Marjanian, Y., Shahveisi, F., Eivani, F., and Khanzadi, A. (2020). Study Effect of Earnings Management Forecast News on Earnings Predictability and Disclosure Noises. *Empirical Studies in Financial Accounting*, 17(66), pp. 87-122. <u>https://doi.org/10.22054/qjma.2020.46188.2047</u>
- 40. Ma'toufi, A., and Tabarsa, M. (2019). The Effect of CEO Power on Future Stock Price Crash

Risk: Opportunistic Approach to Power. *Journal of Securities Exchange*, 11(44), pp. 5-22. https://doi.org/10.22034/jse.2019.11139

- 41. Matthyssens, P., K. Vandenbempt, and L. Berghman. (2006). Value innovation in business markets: Breaking the industry recipe. *Industrial Marketing Management* 35(6), pp. 751-761. https://doi.org/10.1016/j.indmarman.2005.05.013
- 42. McKinley, W., Latham, S., and Braun, M. (2014). Organizational decline and innovation: Turnarounds and downward spirals. *Academy of Management Review*, 39(1), pp. 88–110. <u>https://doi.org/10.5465/amr.2011.0356</u>
- 43. Mellahi, K., and Wilkinson, A. (2010). Managing and coping with organizational failure: Introduction to the Special Issue. *Group & Organization Management*, 35(5), pp. 531–541. https://doi.org/10.1177/1059601110383404
- Mikalef, P., Wetering, R, V, D., and Krogstie, J. (2021). Mikalef, P., van de Wetering, R., Krogstie, J. (2021). Building dynamic capabilities by leveraging big data analytics: The role of organizational inertia. *Information & Management*, 58(6), A. 103412., https://doi.org/10.1016/j.im.2020.103412
- 45. Mohd, E. (2005). Accounting for Software development costs and information asymmetry, *The Accounting Review*, 80(4), pp. 1211-1231. DOI:10.2308/accr.2005.80.4.1211
- 46. Myers, S. C., and Majluf, N. S. (1984). Corporate financing and investment decisions when firms have information that investors do not have. *Journal of financial economics*, 13(2), pp. 187-221.. https://doi.org/10.1016/0304-405X(84)90023-0
- 47. Nijssen, E. J., Hillebrand, B., Vermeulen, P. A., and Kemp, R. G. (2006). Exploring product and service innovation similarities and differences. *International Journal of Research in Marketing* 23(3), pp. 241-251. <u>https://doi.org/10.1016/j.ijresmar.2006.02.001</u>
- 48. Olaniyi, C. (2019). Asymmetric information phenomenon in the link between CEO pay and firm performance: An innovative approach, *Journal of Economic Studies*, 46(2), pp. 306-323. https://doi.org/10.1108/JES-11-2017-0319
- 49. Palomino-Tamayo, W. and Timaná, J. S. (2022). Creating firm value, overcoming organizational inertia through the marketing value chain, *Academia Revista Latinoamericana de Administración*, 35(1), pp. 20-36. <u>https://doi.org/10.1108/ARLA-06-2021-0119</u>
- Polites, G. L. and Karahanna, E. (2012). Shackled to the Status Quo: The Inhibiting Effects of Incumbent System Habit, Switching Costs, and Inertia on New System Acceptance. *MIS Quarterly*, 36(1), pp. 21-42. <u>https://doi.org/10.2307/41410404</u>
- 51. Pourheidari, O., and Forughi, A. (2019). Effect of management influence on disclosure quality of accounting information. *Empirical Studies in Financial Accounting*, 16(61), pp. 27-53. https://doi.org/10.22054/qjma.2019.38013.1928
- 52. Pourzamani, Z., Avali, M, R., and Abdolahiyan, J. (2014). The effect of corporate governance bylaw of Tehran Stock Exchange on earnings management. *Management Accounting*, 7(1), pp. 1-10. <u>https://sid.ir/paper/198699/en</u>
- 53. Rajan, R. G. (2012). Presidential address: The Corporation in finance. *The Journal of* Finance, 67, pp. 1173–1217. <u>https://doi.org/10.1111/j.1540-6261.2012.01745.x</u>
- 54. Rehman, I.U., Naqvi, S.K., Shahzad, F. and Jamil, A. (2022). Corporate social responsibility performance and information asymmetry: the moderating role of ownership concentration, *Social Responsibility Journal*, 18(2), pp. 424-440. <u>https://doi.org/10.1108/SRJ-06-2020-0244</u>
- 55. Rezaei Pitenoei, Y., Safari Gerayli, M., and Norouzi, M. (2017). Social Trust, External Monitoring and Stock Price Crash Risk: Testing Complementary and Substitution Theory. *Accounting and Auditing Review*, 24(3), pp. 349-370. https://doi.org/10.22059/acctgrev.2017.235880.1007639

RESEARCH ARTICLE

- Sadeghi Alavije, F., Shaemi Barzoki, A., and Teimouri, H. (2020). Determining the Impact of 56. Organizational Trust on Organizational Learning with the Mediating Role of Organizational Inertia The Case of Department of Natural Resources and Watershed Management of Isfahan Research Social Problems in Iran. Province. Strategic on 9(2). pp. 1-30. https://doi.org/10.22108/srspi.2020.122741.1547
- 57. Savor, P. (2012). Stock returns after major price shocks: The impact of information, *Journal of Financial Economics* 106(2), pp. 635–659. <u>https://doi.org/10.1016/j.jfineco.2012.06.011</u>
- Schwarz, G, M., Yang, K, P., Chou, Ch., and Chiu, Y, J. (2020). A classification of structural inertia: Variations in structural response, *Asia Pacific Journal of Management*, 37(2), pp. 33-63. <u>https://doi.org/10.1007/s10490-018-9588-6</u>
- 59. Schwarz, G. M. (2012). The logic of deliberate structural inertia. *Journal of Management*, 38(2), pp. 547–572. <u>https://doi.org/10.1177/0149206309361206</u>
- Setayesh, M, H., and Ghayouri, M. A. (2018). Designing a Model of Agency Costs of Principalagent Relation Using Systemic Thinking, *Quarterly Financial Accounting Journal*, 10(38), pp. 46-89. <u>https://sid.ir/paper/168171/en</u>
- 61. Seyed Nezhad Fahim, S., Meshki, M., Chirani, E., and Mahfoozi, G. (2018). Investigating the Effect of Withholding Strategy of Bad News on Shareholders' Satisfaction. *Accounting and Auditing Review*, 25(4), pp. 519-536. <u>https://doi.org/10.22059/acctgrev.2019.260229.1007918</u>
- 62. Shaik, R., Nambudiri, R. and Yadav, M.K. (2022). Mindfully performed organizational routines: reconciling the stability and change duality view, *International Journal of Organizational Analysis*, 30(4), pp. 1019-1038. <u>https://doi.org/10.1108/IJOA-12-2020-2535</u>
- 63. Shepherd, D. A., Patzelt, H., and Wolfe, M. (2011). Moving forward from project failure: Negative emotions, affective commitment, and learning from the experience. *Academy of*

Management Journal, 54(6), pp. 1229–1259. https://doi.org/10.5465/amj.2010.0102

- 64. Sillic, M. (2019). Individual inertia in explaining non-compliant security behavior in the Shadow IT context, *Computers & Security*, 80(5), pp. 108-119. https://doi.org/10.1016/j.cose.2018.09.012
- 65. Suddaby, R., and Foster, W. M. (2017). History and organizational change, *Journal of Management*, 43(1), pp. 19-38. <u>https://doi.org/10.1177/0149206316675031</u>
- 66. Taheri Abed, R., Alinezhad Sarokolaei, M., and Faghani Makerani, K. (2019). Impact of Reputation and Chief Executive Officer's Job Security on Financial Reporting Transparency. *Journal of Accounting Knowledge*, 9(4), pp. 185-215. <u>https://doi.org/10.22103/jak.2018.11902.2661</u>
- Ucbasaran, D., Shepherd, D. A., Lockett, A., and Lyon, S. J. (2013). Life after business failure: The process and consequences of business failure for entrepreneurs. *Journal of Management*, 39(1), pp. 163–202. <u>https://doi.org/10.1177/0149206312457823</u>
- 68. Vayanos, D., and Wang, J. (2012). Liquidity and Asset Returns Under Asymmetric Information and Imperfect Competition, *The Review of Financial Studies*, 25(5), pp. 1339-1365. <u>https://doi.org/10.1093/rfs/hhr128</u>
- 69. Wu, K., Sorensen, S. and Sun, L. (2019). Board independence and information asymmetry: family firm's vs non-family firms, *Asian Review of Accounting*, 27(3), pp. 329-349. https://doi.org/10.1108/ARA-05-2018-0110
- 70. Wu, X., and Wang, Z. (2005). Equity financing in a Myers-Majluf framework with private benefits of control. *Journal of Corporate Finance*, 11, pp. 915–945. https://doi.org/10.1016/j.jcorpfin.2004.04.001
- 71. Xia, Y., Xie, J., Zhang, G., and Zhu, W. (2022). Service outsourcing contract design under

asymmetric information. Industrial Management & Data Systems, 122(1), pp. 194-214.https://doi.org/10.1108/IMDS-06-2021-0409

- 72. Xu, M., and Cheng, Y. (2020). Equity Incentives, Inefficient Investment and Stock Price Crash Risk—Taking GEM as an Example, *Open Journal of Social Sciences*, 8(3), pp. 353-373. DOI: 10.4236/jss.2020.88030
- 73. Ye, K., Guan, J, X., and Zhang, B. (2021). Strategic Deviation and Stock Return Synchronicity, *Journal of Accounting, Auditing & Finance*, 36(1), pp. 172-194. <u>https://doi.org/10.1177/0148558X18802551</u>